# ACE MOTORHOMES WARRANTY COVER

for your peace of mind

All Ace motorhomes come with a comprehensive warranty covering both the Fiat base vehicle and the coachbuilt conversion element of the product.

Swift Group Limited provides a three year warranty on the coachbuilt element of the motorhome. The warranty covers all the key elements of the motorhome in year one and continues with specified exceptions in years two and three. The warranty is subject to certain terms and conditions and full details can be found under the warranty section on www.swiftleisure.co.uk

Fiat provide a three year manufacturers warranty on the base vehicle and a three year pan European Camper Assistance roadside assistance and breakdown cover operated in conjunction with the RAC. Full details of this cover can be obtained from your local dealer and is subject to certain terms and conditions.



All Swift Group models have been certified by the National Caravan Council for compliance with stringent European Standards, British Legislation and industry set Codes of Practice specifically relating to health and safety issues. The approval process covers the testing and inspection of critical areas of the product from fire safety, weights and dimensions, to gas, electrics and ventilation. Every Ace motorhome carries the "NCC Approved Motor Caravan" badge. The NCC also conduct unannounced inspections at the Swift factory to ensure continued compliance. NCC Approval gives you peace of mind that your motor caravan is legal and safe.

All Ace motorhomes are European Whole Vehicle Type Approved.

We believe that the Swift Group is currently the only UK manufacturer to have this approval. This is your assurance that these motorhomes meet all European regulations, and have been constructed and conform to approved standards of safety and manufacturing.



Ace Motorhomes, Dunswell Road, Cottingham, East Yorkshire HU16 4JX.

Tel: 01482 847332 Fax: 01482 841042 email: enquiry@swiftleisure.co.uk

website: www.acemotorhomes.co.uk

A MEMBER OF THE SWIFT GROUP

Your Local Dealer

This brochure does not constitute an offer by Swift Group Limited (Swift). Swift reserves the right to alter specifications and prices at any time as materials and conditions demand. Distributors and dealers sell Ace products on their own account and not as agents of Swift. Accordingly they have no authority to bind Swift or to make any representation or undertaking whatsoever on behalf of Swift.

All props are for photographic purposes only and are not included in the specification. Issued October 2007.

### ENJOY THE FREEDOM














# ADVENTURER

This stunning four and five-berth range brings together sophisticated exteriors and spacious, Scandinavian-style interiors.

With a full GRP luton, rear panel and roof, high specification cab and luxurious interiors, three versatile layouts provide a choice of large lounging areas or a fixed bed layout and a generous payload thanks to the 4 tonne Fiat Maxi chassis.

Class-leading features include en route and on site central heating from the dual-fuel Truma 'Combi' boiler, smart pleated blinds throughout the cab and living area and remote central locking entrance doors.

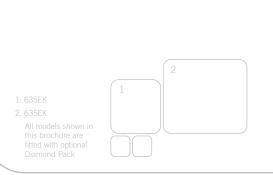
Fiat MultiJet engines, including the new optional 160 MultiJet engine with Comfort-Matic automatic gearbox and cab air-conditioning, offer class-leading performance and economy.














635EK

685F8

695EL

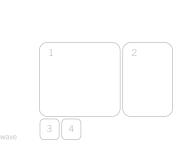








1. 685FB 2. 685FB 3. Pleated blin 4. Optional mid







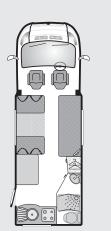


635EK

685F8

695EL

## SPECIFICATIONS





 $\Delta c$ 

 $\bigcirc$ 

model	635EK		685F8		695EL	
	Standard	Optional	Standard	Optional	Standard	Optional
Fiat MultiJet Diesel Engine	130	160 Auto	130	160 Auto	130	160 Auto
Engine Capacity	2287cc	2999cc	2287cc	2999cc	2287cc	2999cc
Engine Power	130bhp	157bhp	130bhp	157bhp	130bhp	157bhp
Engine Torque	320Nm	400Nm	320Nm	400Nm	320Nm	400Nm
Chassis	Fiat Maxi Chassis Cab		Fiat Maxi Chassis Cab		Fiat Maxi Chassis Cab	
Wheel Base	3.45m/11'4"		4.04m/13'3"		4.04m/13'3"	
Designated Passenger Seats	5		3		3	
Berths (sleeping positions)	5		4		4	
Overall Length*	6.58m/21'7"		7.08m/23'3"		7.08m/23'3"	
Overall Width (mirrors folded)	2.35m/7'8"		2.35m/7'8"		2.35m/7'8"	
Overall Height	3.05m/10'0"		3.05m/10'0"		3.05m/10'0"	
Maximum Technical Permissible Laden Mass (A)	4005kg		4005kg		4005kg	
Mass in Running Order (B)†	3250kg	3317kg	3350kg	3417kg	3360kg	3427kg
Maximum User Payload (A-B)	755kg	688kg	655kg	588kg	645kg	578kg
Essential Habitation Equipment	10kg		10kg		10kg	
Maximum Recommended Trailer Weight**	1200kg		1250kg		1250kg	
Gross Train Weight	6505kg		6505kg		6505kg	

635EK	685F8	695EL
1.85m x 1.30m/6'1" x 4'3"		
1.85m x 0.97m/6'1" x 3'2"		
1.82m x 0.71m/6'0" x 2'4"		
	1.90m x 1.31m/6'3" x 4'4"	2.11m x 1.77m/6'11" x 5'10"
		1.77m x 0.70m/5'10" x 2'4"
		1.89m x 0.70m/6'2" x 2'4"
1.91m x 1.37m/6'3" x 4'6"	1.91m x 1.37m/6'3" x 4'6"	1.91m x 1.37m/6'3" x 4'6"
	1.85m x 1.30m/6'1" x 4'3" 1.85m x 0.97m/6'1" x 3'2" 1.82m x 0.71m/6'0" x 2'4"	1.85m x 1.30m/6'1" x 4'3" 1.85m x 0.97m/6'1" x 3'2" 1.82m x 0.71m/6'0" x 2'4" 1.90m x 1.31m/6'3" x 4'4"

- \* Does not allow for optional roof ladder (add 125mm) \*\* Please consult your dealer for more detailed towing information.
- † The Mass in Running Order is the mass of the unladen vehicle including a 75kg allowance for the driver plus engine coolants and 90% of the fuel tank, water tank and gas capacity.
- # Rear double bed sizes on 695EL quoted with wrap round seating fitted.





66

### FEATURES

### Chassis-cah

- Fiat Ducato X2/50 MAXI 4.0 tonne chassis with: Choice of Fiat MultiJet diesel engines (See specification table)
- ABS brakes
- EBD (electronic brake force distribution)
- Extra wide rear track
- Rear anti-roll bar
- Heavy duty rear extensions ready for optional homologated towbar Variable power steering
- Driver's airbag
- Electric operated and tinted cab windows
- Electrically adjusted and heated wing mirrors fitted with
- direction indicators
- Headlamp height adjustment
- Remote central locking
- Immobiliser with rolling code
- Radio/CD/MP3 player with iPod/MP3 connection and 4 speakers
- Driver and passenger seats both with:
- Swivels (except 635EK)
- Height and rake adjustment (driver only in 635EK)
- Full upholstered covers
- Base surrounds Adjustable steering wheel position
- Concertina windscreen blind and side window blinds
- Cab carpet (removable)
- Lockable (Laptop PC size) central storage box
- Driver and passenger gloveboxes
- Door pockets with bottle holders
- Two DIN sockets

- Spaceframe luton construction with fully moulded exterior
- and interior
- · One-piece GRP roof supported by 34mm sandwich construction
- Integrated longitudinal roof bars
- Covered recess for optional awning
- 44mm thick sandwich construction floor • Full GRP rear panel with high-level brake light and camera housing
- Gloss white finished front bumper
- Strong extruded aluminium skirts
- Remote central locking entrance door with gas-strut open retention, waste bin and opening window fitted with flyscreen
- and blind
- Service door for underseat/bed storage
- Fully double glazed opening windows with night-latch ventilation
- Flush fitting exterior light
- · Compartment for 2 x 7kg gas bottles with fitted
- butane/propane regulator
- Fixing points for rear-mounted cycle rack • Fiat 'Fix-&-Go' puncture repair and tyre inflation kit
- Living Area
- Locarno Apple woodgrain furniture with matt chrome mouldings and details
- Choice of two soft furnishing schemes
- Swift Group patented 'spaceframe' locker construction
- Heki skylight with flyscreen and adjustable blind
- Mini-Heki skylight with flynet and adjustable blind · Flyscreens and pleated blinds fitted to all windows
- Large aluminium framed, gas strut assisted over-cab bed
- Moulded over-cab base with storage recesses
- · Bed mattresses and lounge area seat cushions on beech slats in
- strong aluminium frame; gas strut support for easy access.
- 'Ultra-Comfort' domestic standard fixed bed mattress in 685FB
- Sprung interior seat and backrest cushions
- Scatter cushions
- Seat backrest ventilation boards
- · Table approved for travelling and with dedicated storage location Additional free-standing table in 695EL
- TV station with flat-screen TV bracket (two in 685FB and 695EL)

- Removable carpets over woodblock effect vinyl flooring
- Removable stepwell mat
- Entrance doorway grab-handle Smoke alarm

### Kitchen

- - (SES), digital controls in 685FB
  - controls in 635EK and 695EL
  - Removable drainer with dedicated storage
  - Food grade nylon chopping board with dedicated storage
  - Chrome finish brass pillar tap with long spout

Overhead storage locker

Skylight with flyscreen

Heating and Plumbing

charger/transformer

• Selectable display of:

- Time and date

- Tank levels

Internal temperature

Vehicle battery drain protection

· Solar panel connection provision

• 25 metre mains hook-up cable

entertainment unit

DVD/CD player

• Three mains 230V sockets

Glass hob lid with safety cut-out feature

### Washroom



Electrical



### **Body and Exterior Equipment**

• Thick gauge one-piece aluminium sidewalls finished in gloss white



· Domestic style mortice locks on washroom and wardrobe doors

• 175 litre two door fridge/freezer with Smart Energy Selection

• 104 litre fridge with Smart Energy Selection (SES) and digital

 Stoves stainless steel thermostatic oven and separate grill • Stoves dual fuel hob with 800W electric hotplate and 3 gas burners with electronic ignition and flame failure protection

· Lower cupboard with built-in washbasin

 Thetford swivel cassette toilet with electric flush • Chrome finish brass shower and mixer taps

• En route and on site blown air central heating and hot water provided by Truma 4kW gas and 2kW electric combi-boiler. • Grade 3 classification (EN 1646-1) for heating and thermal insulation (for sub-zero ambient temperatures) • 90 litre external insulated fresh water tank with level sensor • Pressurised fresh water system with self-priming pump . 68 litre waste water tank with level sensor

• Mains 230V supply via ELCB/MCB distribution board to sockets, fridge, optional microwave oven, combi-boiler and battery

• 25amp charger/transformer for leisure battery

• 12V control panel over doorway with touch controls for: Vehicle/Leisure battery selection · Water pump and lighting circuits

- Vehicle and leisure battery state • 110 amp-hour leisure battery in underfloor compartment

 Status 530 directional aerial and booster • TV station with 230V, 12V and aerial sockets

Optional 'DIAMOND' Pack Consisting of: - Full length recessed roll-out awning Blaupunkt TravelPilot Lucca 5.2 portable navigation and

Colour reversing camera with infra-red night vision 15" flatscreen colour TV with 'Freeview' and analogue tuner,





