bessacarrmotorhomes warranty cover

for your peace of mind

All Bessacarr motorhomes come with a comprehensive warranty covering both the Fiat base vehicle and the coachbuilt conversion element of the product.

Swift Group Limited provides a three year warranty on the coachbuilt element of the motorhome. The warranty covers all the key elements of the motorhome in year one and continues with specified exceptions in years two and three. The warranty is subject to certain terms and conditions and full details can be found under the warranty section on

Fiat provide a three year manufacturers warranty on the base vehicle and a three year pan European Camper Assistance roadside assistance and breakdown cover operated in conjunction with the RAC. Full details of this cover can be obtained from your local dealer and is subject to certain terms and conditions.



All Swift Group models have been certified by the National Caravan Council for compliance with stringent European Standards, British Legislation and industry set Codes of Practice specifically relating to health and safety issues. The approval process covers the testing and inspection of critical areas of the product from fire safety, weights and dimensions, to gas, electrics and ventilation. Every Bessacarr motorhome carries the "NCC Approved Motor Caravan" badge.

The NCC also conduct unannounced inspections at the Swift factory to ensure continued compliance. NCC Approval gives you peace of mind that your motor caravan is legal and safe.

All Bessacarr motorhomes are European Whole Vehicle Type Approved. We believe that the Swift Group is currently the only UK manufacturer to have this approval.

This is your assurance that these motorhomes meet all European regulations, and have been constructed and conform to approved standards of safety and manufacturing.



Individually styled Beautifully built

Bessacarr Motorhomes, Dunswell Road, Cottingham, East Yorkshire HU16 4JX. Tel: 01482 847332 Fax: 01482 841042

email: enquiry@swiftleisure.co.uk

website: www.bessacarrmotorhomes.co.uk

Your Local Dealer

This brochure does not constitute an offer by Swift Group Limited (Swift). Swift reserves the right to alter specifications and prices at any time as materials and conditions demand. Distributors and dealers sell Bessacarr products on their own account and not as agents of Swift. Accordingly they have no authority to bind Swift or to make any representation or undertaking whatsoever on behalf of Swift. All props are for photographic purposes only and are not included in the specification. Issued October 2007.

bessacarrmotorhomes

E600 Series







ultimate luxury touring

Classic exterior styling and luxurious and spacious interiors combine to ensure the E600 range provides the ultimate in motorhome touring in this market sector.

Three versatile layouts offer large lounging areas or, in the E665, a fixed bed, while fully equipped washrooms feature separate shower areas. The fully moulded luton houses a large double bed while the Fiat 4 tonne Maxi chassis offers generous payloads for all the holiday essentials.

Above: E635 Right: E665 All models shown in this brochure are fitted with optional Elegance Pack





classic interior styling

Classic furniture and luxurious soft furnishings combine to create an interior that is exclusive and private thanks to stylish pleated blinds in the cab and living areas.
Fully equipped kitchens offer a Smart Energy Selection 175 litre fridge/freezer or 104 litre fridge, full oven, grill and dual fuel hob.

Other class-leading features include en route and on site central heating from the dual-fuel Truma 'Combi' Boiler and remote central locking entrance doors.

Above: E665 Right: 175 litre fridge/freezer







Powerful and economic, the E600 offers a choice of either a 130 MultiJet engine with six-speed gearbox or the 160 MultiJet with automatic transmission and cab air-conditioning.

High specification exteriors incorporate a full GRP luton, rear panel and roof with integral roof bars and a recess in the roof for an optional roll-out awning. For even more high specification features add the high value Elegance option pack.

Above: E665

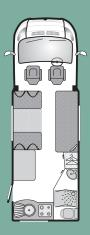
Right: 15" flatscreen TV part of optional Elegance Pack








E600 specification








MODEL	E635		E665		E695	
	Standard	Optional	Standard	Optional	Standard	Optional
Fiat MultiJet Diesel Engine	130	160 Auto	130	160	130	160
Engine Capacity	2287cc	2999сс	2287cc	2999сс	2287cc	2999сс
Engine Power	130bhp	157bhp	130bhp	157bhp	130bhp	157bhp
Engine Torque	320Nm	400Nm	320Nm	400Nm	320Nm	400Nm
Chassis	Fiat Maxi Chassis Cab		Fiat Maxi Chassis Cab		Fiat Maxi Chassis Cab	
Wheel Base	3.45m/11'4"		4.04m/13'3"		4.04m/13'3"	
Designated Passenger Seats	5 3		3			
Berths (sleeping positions)	5		4		4	
Overall Length*	6.58m/21'7"		7.08m/23'3"		7.08m/23'3"	
Overall Width (mirrors folded)	2.35m/7'8"		2.35m/7'8"		2.35m/7'8"	
Overall Height	3.05m/10'0"		3.05m/10'0"		3.05m/10'0"	
Maximum Technical Permissible Laden Mass (A)	4005kg		4005kg		4005kg	
Mass in Running Order (B)†	3260kg	3327kg	3360kg	3427kg	3370kg	3437kg
Maximum User Payload (A-B)	745kg	678kg	645kg	578kg	635kg	568kg
Essential Habitation Equipment	10kg		10kg		10kg	
Maximum Recommended Trailer Weight**	1200kg		1250kg		1250kg	
Gross Train Weight	6505kg		6505kg		6505kg	


BED SIZES	E635	E665	E695
Front Double	1.85m x 1.30m/6'1" x 4'3"		
Front Nearside Single	1.85m x 0.97m/6'1" x 3'2"		
Front Offside Single	1.82m x 0.71m/6'0" x 2'4"		
Rear Double [#]		1.90m x 1.31m/6'3" x 4'4"	2.11m x 1.77m/6'11" x 5'10"
Rear Nearside Single			1.77m x 0.70m/5'10" x 2'4"
Rear Offside Single			1.89m x 0.70m/6'2" x 2'4"
Overcab Bed	1.91m x 1.37m/6'3" x 4'6"	1.91m x 1.37m/6'3" x 4'6"	1.91m x 1.37m/6'3" x 4'6"

Note:

- * Does not allow for optional roof ladder (add 125mm)
- ** Please consult your dealer for more detailed towing information.
- † The Mass in Running Order is the mass of the unladen vehicle including a 75kg allowance for the driver plus engine coolants and 90% of the fuel tank, water tank and gas capacity.
- # Rear double bed sizes on E695 quoted with wrap round seating fitted.









Central locking



navigation and entertainment unit (part of optional Elegance Pack)



Colour reversing camera (part of optional Elegance Pack)



Full length recessed awning (part of optional



features

Fiat Ducato X2/50 MAXI 4.0 tonne chassis with:

- Choice of Fiat MultiJet diesel engines (See specification table)
- ABS brakes
- EBD (electronic brake force distribution)
- Extra wide rear track
- Rear anti-roll bar
- Heavy duty rear extensions ready for optional homologated towbar
- Variable power steering
- Driver's airbag
- Electric operated and tinted cab windows
- Electrically adjusted and heated wing mirrors fitted with direction indicators
- · Headlamp height adjustment
- Remote central locking
- Immobiliser with rolling code
- Radio/CD/MP3 player with iPod/MP3 connection and 4 speakers
- Driver and passenger seats both with:
- Swivels (except E635)
- Height and rake adjustment (driver only in E635)
- Full upholstered covers
- Base surrounds
- Adjustable steering wheel position
- Concertina windscreen blind and side window blinds
- Cab carpet (removable)
- Lockable (Laptop PC size) central storage box
- Driver and passenger gloveboxes
- Door pockets with bottle holders
- Two DIN sockets
- 'Ferrara' light woodgrain dash trim

Body and Exterior Equipment

- Thick gauge one-piece aluminium sidewalls finished in gloss white
- Spaceframe luton construction with fully moulded exterior and interior
- One-piece GRP roof supported by 34mm sandwich construction
- Integrated longitudinal roof bars
- Covered recess for optional awning
- 44mm thick sandwich construction floor
- Full GRP rear panel with high-level brake light and camera housing
- Gloss white finished front bumper
- Strong extruded aluminium skirts
- Remote central locking entrance door with gas-strut open retention, waste bin and opening window fitted with flyscreen and blind
- Service door for underseat/bed storage
- Fully double glazed opening windows with night-latch ventilation
- Flush fitting exterior light
- Compartment for 2 x 7kg gas bottles with fitted butane/propane regulator
- Fixing points for rear-mounted cycle rack
- Fiat 'Fix-&-Go' puncture repair and tyre inflation kit

- 'Ferrara' light oak woodgrain furniture with matt nickel mouldings and details
- Hardwood framed furniture doors
- Choice of two soft furnishing schemes
- Swift Group patented 'spaceframe' locker construction
- Heki skylight with flyscreen and adjustable blind
- Mini-Heki skylight with flynet and adjustable blind
- Flyscreens and pleated blinds fitted to all windows • Large aluminium framed, gas strut assisted over-cab bed
- Moulded over-cab base with storage recesses
- Bed mattresses and lounge area seat cushions on beech slats in strong aluminium frame; gas strut
- 'Ultra-Comfort' domestic standard fixed bed mattress
- Sprung interior seat and backrest cushions
- Scatter cushions
- Seat backrest ventilation boards

support for easy access.

- Table approved for travelling and with dedicated storage location
- Additional free-standing table in E695
- TV station with flat-screen TV bracket (two in E665

- Removable carpets over woodblock effect vinyl flooring
- Domestic style mortice locks on washroom and wardrobe doors
- Removable stepwell mat
- Entrance doorway grab-handle
- Smoke alarm

- 175 litre two door fridge/freezer with Smart Energy Selection (SES), digital controls in E665
- 104 litre fridge with Smart Energy Selection (SES) and digital controls in E635 and E695
- Removable drainer with dedicated storage
- Food grade nylon chopping board with dedicated storage
- Chrome finish brass pillar tap with long spout • Stoves stainless steel thermostatic oven and separate grill
- Stoves dual fuel hob with 800W electric hotplate and 3 gas burners with electronic ignition and flame failure protection
- Glass hob lid with safety cut-out feature
- 800W microwave oven built-in to ventilated surround

Washroom

- Shower cubicle or separated shower area
- Lower cupboard with built-in washbasin
- Overhead storage locker
- Thetford swivel cassette toilet with electric flush
- Chrome finish brass shower and mixer taps
- Skylight with flyscreen

Heating and Plumbing

- En route and on site blown air central heating and hot water provided by Truma 4kW gas and 2kW electric combi-boiler
- Grade 3 classification (EN 1646-1) for heating and
- thermal insulation (for sub-zero ambient temperatures) • 90 litre external insulated fresh water tank with
- Pressurised fresh water system with self-priming pump
- 68 litre waste water tank with level sensor

- Mains 230V supply via ELCB/MCB distribution board to sockets, fridge, optional microwave oven, combi-
- boiler and battery charger/transformer 25amp charger/transformer for leisure battery
- Three mains 230V sockets
- 12V control panel over doorway with touch controls for:
- Vehicle/Leisure battery selection
- Water pump and lighting circuits
- · Selectable display of: - Time and date
- Internal temperature
- Tank levels Vehicle and leisure battery state
- 110 amp-hour leisure battery in underfloor compartment
- Vehicle battery drain protection
- Solar panel connection provision • Status 530 directional aerial and booster
- TV station with 230V, 12V and aerial sockets
- 25 metre mains hook-up cable

Optional 'ELEGANCE' Pack Consisting of:

- Full length recessed roll-out awning
- Blaupunkt TravelPilot Lucca 5.2 portable navigation and entertainment unit Colour reversing camera with infra-red
- night vision 15" flatscreen colour TV with 'Freeview' and analogue tuner, DVD/CD player