



bessacarrmotorhomes

E700 Series





BESSACARR MOTORHOMES

Dunswell Road, Cottingham, East Yorkshire HU16 4JX. Tel: 01482 847332 Fax: 01482 841042 email: enquiry@swiftleisure.co.uk

website: www.bessacarrmotorhomes.co.uk

A MEMBER OF THE SWIFT GROUP

This brochure does not constitute an offer by Swift Group Limited (Swift). Swift reserves the right to alter specifications and prices at any time as materials and conditions demand. Distributors and dealers sell Bessacarr products on their own account and not as agents of Swift. Accordingly, they have no authority to bind Swift or to make any representation or undertaking whatsoever on behalf of Swift.

All props are for photographic purposes only and are not included in the specification Issued February 2007





ultimate

luxury touring

The all new Bessacarr E700 Series offers high levels of luxury specification, a car like driving experience, low line AL-KO chassis, powerful new Fiat MultiJet diesel engines and the first TAG axle model with island bed layout to bear the E700 Series name.

Classic white exteriors comprise a one-piece GRP roof with integral awning and roof bars and thick gauge, one-piece aluminium sides.

The high specification cab interior, which now includes air conditioning for comfort on the move, has swivel seats to help create a spacious living area.





classic interior styling

Sophisticated interiors provide class-leading luxury with part leather upholstery schemes and hardwood doors in new 'Ferrara' light oak woodgrain. High specification equipment to make driving and relaxing as easy as possible includes Blaupunkt portable sat-nav, colour reversing camera with infra-red night vision, a remote controlled DVD player, Freeview digital TV receiver and a 7" drop-down TV screen.



E700 SPECIFICATION & FEATURES



Standard

Diesel

2287cc

Fiat '130 MultiJet

130bhp @ 3600rpm

320Nm @ 2000mm

Fiat/AL-KO low line

4 40m/14'5"

7.66m/25'2"

2.35m/7'8"

3.05m/10'0"

4250ka

3600kg

650kg

19kg

2000kg

5500kg

213cm x 141cm/7'0" x 4'8"

190cm x 131cm/6'3" x 4'4"

Optional

2999сс

Fiat '160 MultiJet

157bhp @ 3500rpm

400Nm @ 1700rpm

Fiat/AL-KO low line

4 40m/14'5'

7.66m/25'2"

2.35m/7'8"

3.05m/10'0"

4250kg

3650ka

600kg

19kg

2000kg

5500kg

Power Diesel



Standard

Diesel

2287cc

Fiat '130 MultiJet

130bhp @ 3600rpm

320Nm @ 2000rpm

Fiat/AL-KO low line

4 40m/14'5'

7.66m/25'2'

2.35m/7'8"

3.05m/10'0'

4250kg

3655ka

595kg

19kg

2000kg

5500kg

Optional

Fiat '160 MultiJet'

157bhp @ 3500rpm

400Nm @ 1700rpm

Fiat/AL-KO low line

4 40m/14'5'

7.66m/25'2"

2.35m/7'8"

3.05m/10'0"

4250kg

3705kc

545kg

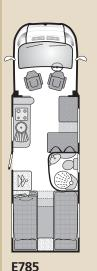
19kg

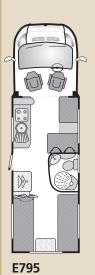
2000kg

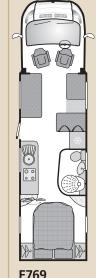
5500kg

Power Diesel

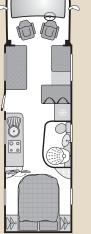
2999cc











| 7 | 69 | |
|----|------|--|
| ag | Axle | |

| E/85 | | E/95 | E/95 | | |
|---------------------------|-------------------------------|-------------------------------------|-------------------------------|-------------------------------------|-------------------------------------|
| | Standard | Optional | Standard | Optional | Standard |
| | Fiat '130 MultiJet' Diesel | Fiat '160 MultiJet' Power Diesel | Fiat '130 MultiJet' Diesel | Fiat '160 MultiJet' Power Diesel | Fiat '160 MultiJet' Power Diesel |
| | 2287cc | 2999сс | 2287cc | 2999сс | 2999сс |
| | 130bhp @ 3600rpm | 157bhp @ 3500rpm | 130bhp @ 3600rpm | 157bhp @ 3500rpm | 157bhp @ 3500rpm |
| | 320Nm @ 2000rpm | 400Nm @ 1700rpm | 320Nm @ 2000rpm | 400Nm @ 1700rpm | 400Nm @ 1700rpm |
| | Fiat/AL-KO low line | Fiat/AL-KO low line | Fiat/AL-KO low line | Fiat/AL-KO low line | Fiat/AL-KO low line |
| | 4.40m/14'5" | 4.40m/14'5" | 4.40m/14'5" | 4.40m/14'5" | 4.60m/15'1"; 0.80m/2'7" |
| | 3 | 3 | 3 | 3 | 3 |
| | 5 | 5 | 5 | 5 | 5 |
| | 7.66m/25'2" | 7.66m/25'2" | 7.66m/25'2" | 7.66m/25'2" | 8.67m/28'5" |
| | 2.35m/7'8" | 2.35m/7'8" | 2.35m/7'8" | 2.35m/7'8" | 2.35m/7'8" |
| | 3.05m/10'0" | 3.05m/10'0" | 3.05m/10'0" | 3.05m/10'0" | 3.05m/10'0" |
| | 4250kg | 4250kg | 4250kg | 4250kg | 5000kg |
| | 3720kg | 3770kg | 3715kg | 3765kg | 4165kg |
| | 530kg | 480kg | 535kg | 485kg | 835kg |
| | 19kg | 19kg | 19kg | 19kg | 19kg |
| | 2000kg | 2000kg | 2000kg | 2000kg | 1500kg |
| | 5500kg | 5500kg | 5500kg | 5500kg | 6000kg |
| | | | | | |
| | | | | | |
| | | | | | |
| | 180cm x 64cm/5'11" x 2'1" | | 180cm x 64cm/5'11" x 2'1" | | 180cm x 64cm/5'11" x 2'1" |
| | 213cm x 140cm/7'0" x 4'7" | | 213cm x 140cm/7'0" x 4'7" | | 186cm x 134cm/6'4" x 4'5" |
| | 189cm x 71cm/6'2" x 2'4" | | 193cm x 73cm/6'4" x 2'5 | 193cm x 73cm/6'4" x 2'5" | |
| | 189cm x 71cm/6'2" x 2'4" | | 188cm x 73cm/6'2" x 2'5 | 188cm x 73cm/6'2" x 2'5" | |
| 191cm x 137cm/6'3" x 4'6" | | 191cm x 137cm/6'3" x 4' | 191cm x 137cm/6'3" x 4'6" | | |
| | | | | | |

Overcab Bed Note:

MODEL

Engine Capacity

Engine Power

Engine Torque

Wheel Base

Overall Height

Designated Passenger Seats

Berths (sleeping positions)

Overall Length (including ladder)*

Maximum Technical Permissible Laden Mass (A)

Maximum Recommended Trailer Weight**

Overall Width (mirrors folded)

Mass in Running Order (B)t

Maximum User Payload (A-B)

Essential Habitation Equipment

Gross Train Weight

BED SIZES

Front Nearside Single

Front Offside Single

Rear Nearside Single

Rear Offside Single

Front Double


Rear Double

Chassis

Engine

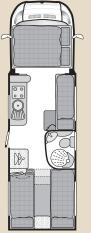
- * If ladder removed, deduct 110mm
- ** Valid provided Gross Train Weight is not exceeded
- † The Mass in Running Order is the mass of the unladen vehicle including a 75kg allowance for the driver plus engine coolants and 90% of the fuel tank, water tank and gas capacity

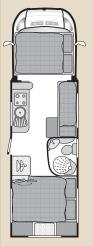


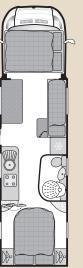


190cm x 131cm/6'3" x 4'4"

191cm x 137cm/6'3" x 4'6"







CHASSIS-CAB

- New Fiat X2/50 AL-KO Super low line 4.25 tonne
- EBD (electronic brake force distribution) Extra wide rear track
- Heavy duty rear chassis members ready for
- **New** Fiat '130 MultiJet' diesel engine with 6-speed
- gearbox (except E769):
- Max power 130bhp Max torque 320Nm Displacement 2287cc
- **New** Fiat '160 MultiJet Power' diesel engine with 6-speed gearbox (standard in E769, optional in other models):
- Max power 157bhp Max torque 400Nm Displacement 3000cc
- New cab air-conditioning
 New auxiliary heater for en-route heating of living area
- New remoté central locking
- **New** immobiliser with rolling code
- Variable power steering
- Driver's airbag Electric operated and tinted cab windows
- Electrically adjusted and heated wing mirrors fitted with direction indicators
- Headlamp height adjustment Radio/CD/MP3/DVD player with two door and two ceiling speakers
- Driver and passenger seats both with:
- Swivels
- Height and rake adjustment
- Two armrests
 Fully upholstered covers
- Base surrounds
- Adjustable steering wheel position
- Concertina windscreen blind and side window blinds
- Cab carpet (removable)
- New lockable (laptop PC size) central storage box Two DIN sockets
- New 'Ferrara' light woodgrain dash trim

BODY AND EXTERIOR EQUIPMENT

- New 'garage-style' storage area in E785
 16" Alloy wheels
- Spare wheel (steel) and tyre on underslung carrier New 37mm deeper double floor giving improved
- internal storage space and access
- **New** thick gauge one-piece aluminium side walls finished in gloss white
- **New** one-piece GRP roof supported by 34mm sandwich construction
- New integrated longitudinal roof bars with load-
- carrying cross bars and ladder
- New full length roll-out awning, recessed into sidewall
- Strong extruded aluminium skirts **New** full GRP rear panel with high level brake light
- and camera housing

 New gloss white finished front bumper
- Entrance door with **new** gas-strut open retention, waste bin and opening window fitted with flyscreen
- Entrance door burst-proof lock linked to cab central locking system
- Large access doors to under-bed and under-floor storage
- Electrically operated entrance step with buzzer warning and automatic retraction
- Flush fitting aluminium-framed double glazed
- opening windows Two opening windows in overcab area
- Two Midi-Heki skylights with flynet and adjustable
- Flush fitting exterior light
 Compartment for two 13kg gas bottles with fitted butane/propane regulator
- Fixing points for rear-mounted cycle rack

LIVING AREA

- New 'Ferrara' light oak woodgrain furniture with matt nickel mouldings and details
- Hardwood framed furniture doors
 New choice of soft furnishing schemes, 'Endrique'
- or 'Delta Beige'

 New Swift Group patented 'spaceframe'
- locker construction Large A-Class style aluminium framed, gas strut
- assisted over-cab bed
- Moulded over-cab base with storage recesses
 Two-position front seating arrangement providing
 L-shape lounge or two forward facing travelling
 seats (E785, E795 and E769)
- Bed mattresses and rear lounge area seat cushions supported by beech slats for extra comfort
- Sprung interior mattresses, seat and backrest cushions
- Scatter cushions Seat and backrest ventilation boards
- Free-standing table with dedicated storage location
- (except E765S)
- Fixed, extending table (E765S)
- Cassette flyscreens and pleated blinds on all windows
- Twin curtain track for improved hanging and

- Removable carpets over woodblock effect vinyl flooring
- Adjustable swivel-arm coffee table
- Removable aluminium ladder to the over-cab bed • New domestic style mortice locks on washroom
- and wardrobe doors Removable stepwell mat
- Entrance doorway grab-handle

KITCHEN

- Built-in microwave oven, 800W with digital
- Bull-III microwave overly, 800W with digital display/controls
 New 180 litre fridge with automatic energy selection, digital controls and wine storage area in E765P, E765S and E769
- 97 litre fridge with automatic energy selection in
- E785 and E795 Removable drainer with dedicated storage
- Food grade nylon chopping board with
- dedicated storage

 Chrome finish brass pillar tap with long spout
- Stoves thermostatic oven and separate grill
- Stoves dual fuel hob with 800W electric hotplate and 3 gas burners with electronic ignition and flame failure protection
- Glass hob lid with safety cut-out featureKitchen area extractor fan
- Kitchen extension containing two cutlery drawers and pull out storage with waste bag holder
- Crockery stowage tray with moulded pockets and retaining straps

WASHROOM

- Shower cubicle or separated shower areaLower cupboard with built-in washbasin
- Overhead storage locker
- Thetford swivel cassette toilet with electric flush and independent tank
- Chrome finish brass shower and mixer taps **HEATING AND PLUMBING**
- 6kW gas and 2kW electric combi-boiler providing
- blown air central heating and hot water supply

 Blown air heating into overcab area
- Grade 3 classification (EN 1646-1) for heating and
- thermal insulation (for sub-zero ambient temperatures)
- 125 litre under-floor, insulated fresh water tank
- with level sensor

 Pressurised fresh water system with self-priming pump
- 100 litre waste water tank with level sensor Large bore rigid waste pipes

- Mains 230V supply via ELCB/MCB distribution board to sockets, fridge, microwave oven, combi-boiler and battery charger/transformer
- 16amp charger/transformer for leisure battery
- Three mains 230V sockets New 12V control panel over doorway with touch
- controls for:
- Vehicle/Leisure battery selection Water pump and lighting circuits
- Programmable or manual control of heating and
- water heating Selectable display of:
- Time and date
- Internal temperature Tank levels
- Vehicle and leisure battery state
 110 amp-hour leisure battery in underfloor compartment
- Vehicle battery drain protection Solar panel connection provision
- Status 530 directional aerial and booster
- TV station with 230V, 12V and aerial sockets, DVD
- socket pre-wired to cab
- 25 metre mains hook-up cable

FITTINGS AND EQUIPMENT

- · Lap and diagonal seat belts on all designated passenger seats
 Blaupunkt portable satellite navigation with installed
- dash cradle providing battery charging and voice commands to vehicle speakers (radio/CD muted)
- Radio/CD/MP3/DVD player
- 7" fold-down colour screen in cab
- Colour reversing camera with infra-red night vision
 'Freeview' digital TV tuner
- DVD and TV video output to cab screen and AV sockets at main TV point. Audio output to vehicle sound system
- Remote controls for TV tuner and DVD player

FACTORY FITTED OPTIONS

- 160 'MultiJet Power' diesel engine in E765P, E765S, E785, E795
- Detachable towbar (conforming to 94/20/EC) including electrics
- Wrap-round cushions in lieu of chest of drawers (E795) Dometic B2200 roof mounted 230V
- air conditione
- Optional 'Delta Beige' soft furnishing scheme