



2

3.66m/12'0"

2.23m/7'4"

2.61m/8'7"

1.95m/6'5"

5 35m/17'7"

935kg/18.4cwt

1084kg/21.3cwt

149kg/2.9cwt

114kg/2.2cwt

35kg/20.7cwt

7.87m/25'10"

175 R14C 99R

Berths

Number of Axles

Internal Length

Overall Width

Overall Length

(inc. tolerance)

(Lower Limit)

Options

Tyre Size

**Bed sizes** 

Front Double

Rear Double

Nearside Single

Nearside Bunk

Lower Bunk

Mid Bunk

Upper Bunk

(at bed box height)

Overall Height (inc. TV Aerial)

Maximum Internal Headroom

Mass in Running Order

Maximum Technical

Total User Payload

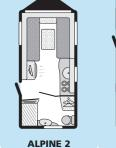
Permissible Laden Mass

Personal Effects Pavload

Awning A/A Dimension

Or Front Nearside Single

And Front Offside Single



2

1

4.34m/14'3"

2.23m/7'4"

2.61m/8'7"

1.95m/6'5"

6 04m/19'10'

1000kg/19.7cwt

1156kg/22.8cwt

156ka/3.1cw

121kg/2.4cwt

35kg/0.7cwt

175 R14C 99R

8.55m/28'1'

**ALPINE 4** 

4

1

4.74m/15'7'

2.23m/7'4"

2.61m/8'7"

1.95m/6'5"

6 45m/21'2'

1029kg/20.3cwt

1209kg/23.8cwt

180ka/3.5cw

145kg/2.9cwt

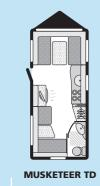
35kg/0.7cwt

8.95m/29'4'

175 R14C 99R

1.88m x 1.37m/6'2" x 4'6"

2.08m x 1.80m/6'10" x 5'11" 2.08m x 1.80m/6'10" x 5'11" 2.08m x 1.34m/6'10" x 4'5" 2.08m x 1.34m/6'10" x 4'5" 2.08m x 1.80m/6'10" x 5'11" 2.08m x 5'11" 2.08m x 5'10" x 5'11" 2.08m x 5'10" x 5'10



5

1

4.74m/15'7"

2.23m/7'4"

2.61m/8'7"

1.95m/6'5"

1080kg/21.3cwt

1270kg/25.0cwt

190kg/3.7cwt

155kg/3.1cwt

35kg/0.7cwt

8.95m/29'4"

1.94m x 1.32m/1.20m

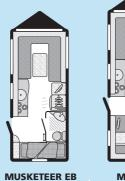
/6'4" x 4'4"/3'11"

1.94m x 0.68m/6'4" x 2'3"

1.80m x 0.59m/5'11" x 1'11"

175 R14C 99R

6 45m/21'2'



5

1

4.74m/15'7"

2.23m/7'4"

2.61m/8'7"

1.95m/6'5"

6 45m/21'2"

1095kg/21.6cwt

1285kg/25.3cwt

190kg/3.7cwt

155kg/3.1cwt

35kg/0.7cwt

8.95m/29'4"

175 R14C 99R

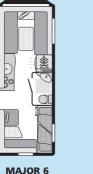
1.80m x 0.72m/5'11" x 2'4" 1.80m x 0.72m/

1.90m x 0.72m/6'3" x 2'4" 1.90m x 0.72m

1.81m x 0.55m/5'11" x 1'10" 1.74m x 0.57m/5'8" x 1'10"

1.81m x 0.61m/5'11" x 2'0" 1.83m x 0.58m/6'0" x 1'11"

1.83m x 0.61m/6'0" x 2'0" 1.81m x 0.58m/5'11" x 1'11"



1.70m x 0.75m/

MAJOR 6	QUATTRO FB
6	6
1	2
5.50m/18'1"	6.27m/20'7"
2.23m/7'4"	2.23m/7'4"
2.61m/8'7"	2.61m/8'7"
1.95m/6'5"	1.95m/6'5"
7.20m/23'7"	7.96m/26'1"
1197kg/23.6cwt	1340kg/26.3cwt
1405kg/27.7cwt	1555kg/30.6cwt
208kg/4.1cwt	215kg/4.2cwt
173kg/3.4cwt	180kg/3.5cwt
35kg/0.7cwt	35kg/0.7cwt
9.71m/31'10"	10.48m/34'5"
185 R14 102R	175/65 R14 82R
.08m x 1.80m/6'10" x 5'11"	2.08m x 1.80m/6'10" x 5'11"
1.80m x 0.72m/5'11" x 2'4"	1.80m x 0.72m/5'11" x 2'4"
1.90m x 0.72m/6'3" x 2'4"	1.90m x 0.72m/6'3" x 2'4"
	1.92m x 1.32m/6'4" x 4'4"
1.70m x 0.75m/5'9" x 2'6"	1.80m x 0.70m/5'11" x 2'4"

1.76m x 0.59m/5'9" x 1'11'

# Additional features

#### Body and Exterior Equipment • AL-KO galvanised steel chassis with

- Euro-Axle Gas damper assisted handbrake
- Full wheel trims

LED awning light

cycle rack

• Fixing points for rear-mounted

- 13-pin 'Jaeger' 12V car connector
- A-frame cover with plug tidies
- Moulded front panel with single panoramic opening window and door with gas struts
- Moulded rear light housing Heki roof window with flynet and blind
- Double-glazed opening windows with night ventilation position
- Exterior two-part door with moulded interior liner and quick-release retainer
- Exterior access battery box with mains electric inlet (battery not included)
  - steel runners Chrome finish crockery rack

Kitchen

Washroom

lever lock

long spout

Glass hob lid

Quattro FB)

- 25mm 'sandwich' sidewalls with HD polystyrene insulation core
- 32mm semi-'sandwich' roof with HD polystyrene insulation core 44mm 'sandwich' floor with
- Styrofoam insulation core • NEW: Strong redwood body and
- floor framing impregnated to resist moisture and fungal attack Living Area

matt nickel contrasting mouldings

• 'Liana' soft furnishing scheme

• Large upper lockers with

230V mains light

larger items

'spaceframe' construction

Seat bases with 'spaceframe'

construction and space for

(Alpine 4 and Quattro FB)

Metal sprung upper locker hinges

Two door front locker with built-in

• Fixed bed with aluminium frame to

maximise strength and storage space

- Tanganica walnut woodgrain with
  - all windows
  - flyscreen and blind Gas regulator for Propane and

  - Smoke alarm Entrance step

  - Domestic style cabinet hinges


**WEIGHTS:** For 2011 models the method of calculating the MRO and payload figures has changed. Allowances for essential equipment (e.g. gas cylinders) previously allowed for in the user payload are now within the MRO. The provision for a leisure battery has been included within the personal effects payload allowance.

1.80m x 0.72m/5'11" x 2'4" 1.90m x 0.72m/6'3" x 2'4"

1.90m x 0.72m/6'3" x 2'4" 1.80m x 0.72m/5'11" x 2'4"

**BED SIZES:** Please note that the front double bed sizes quoted are for seating configurations without chest of drawers. The front double bed width for a layout with a chest of drawers fitted will be reduced by 0.5m(1'8") from that stated.

**AWNING SIZES:** Due to varying awning designs and sizes the awning sizes given are approximately only. Specific awning sizes must be confirmed by your dealer or awning manufacturer prior to purchase.







All models are covered by a six-year bodyshell integrity guarantee and come with a three-year SuperSure manufacturer's warranty - see www.spritecaravans.co.uk for more details. See www.spritecaravans.co.uk for more model pictures, the gallery is constantly updated as new models are available



A member of the Swift Group

SPRITE his brochure does not constitute an offer by Swift Group Limited (Swift). Swift reserves the right to alter specifications and prices at any time as materials and conditions demand. Distributors and dealers sell Sprite products on their own account and not as agents of Swift. Accordingly, they have no authority to bind Swift or to make any representation or undertaking ver on behalf of Swift. All props are for photographic purposes only and are not included in the specification. Issued August 2010



- Chest of drawers with occasional table (Finesse 2, Alpine 2, Major 6,
- Free-standing table with dedicated storage location 2 x bolster cushions • Twin curtain track for improved
- hanging and ease of use Removable loose-fit carpets
- Overhead locker prepared for optional microwave oven (except Finesse 2) Chrome finish brass pillar tap with
- 3 burner gas hob with electronic ignition and flame failure protection
- Moulded cutlery drawer on smooth
- Domestic style door with mortice
- Separate shower cubicle in Alpine 2 model
- Thetford cassette toilet with independent tank and manual flush • Chrome finish brass mixer taps and
- separate shower taps Multi-directional rooflight with flyscreen
- Fittings and Equipment • Cassette flyscreens and blinds on
- Multi-directional rooflight with
- Butane mounted on front bulkhead Isolation taps for gas appliances
- Removable entrance mat

#### Heating and Plumbing

- High capacity inboard water pump, reliable metal bodied taps
- Inboard semi-rigid fresh water pipes
- Large bore underslung rigid waste pipes
- Electrical
- Fully protected mains electric system with two 230V sockets
- 25A charger/transformer
- 12V control panel with battery state meter, car/ caravan battery switch and water pump switch
- Solar panel connection provision Central 230V mains light in front locker
- Halogen ceiling lights in living and washroom areas
- Halogen adjustable downlights in lounge/sleeping areas
- Fluorescent light in kitchen
- 25 metre mains hook-up cable
- Safety and Security CRiS identity number etched to
- windows and caravan chassis Concealed security data chip within
- caravan construction • Single key for all locks
- All models comply with British and
- European safety standards
- Key Options
- Built-in microwave oven (except Finesse 2) (Dealer fit)

#### Diamond Pack, consisting of:

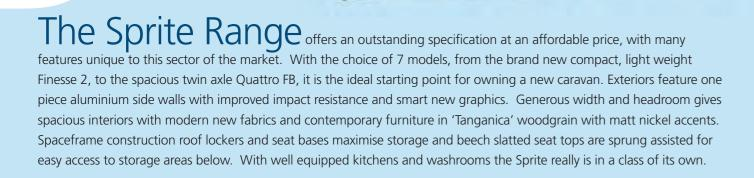
- Alloy wheels
- AL-KO Secure wheel-lock receiver (two on Quattro FB)
- AL-KO AKS 3004 stabiliser
- Spare wheel and carrier
- Door flyscreen
- Radio/CD player with iPod connection
- Pair of scatter cushions





### FINESSE 2 | ALPINE 2 | ALPINE 4 | MUSKETEER TD | MUSKETEER EB | MAJOR 6 | QUATTRO FB













## Key Features

- **NEW:** EN1645 Grade 3 classification for heating and thermal insulation for all year round comfort (verified by calculation).
- **NEW:** European Whole Vehicle Type Approval ensuring compliance with strict weight, dimension and safety regulations
- Class leading headroom 1.95m (6'5")
- Spacious body shell 2.23m (7'4") overall width
- One-piece 5000 Series Marine Grade aluminium side walls with higher impact resistance
- NEW: Hankook branded tyres with higher rating for improved performance and safety
- **NEW:** Stainless steel braided gas connection hose supplied as standard for reliability and safety
- **NEW:** 'Traffic' heavy duty durable floor vinyl

- Positive catches on all overhead lockers
- Fully opening spring-assisted seat and bed tops with sprung beech slats
- Full length access flaps on front seats
- Seat backrest ventilation boards to help stop condensation
- Granite-look moulded kitchen sink
- 107 litre digital control fridge with stainless steel effect door
- Full oven with separate grill compartment and electronic ignition
- Status 530 directional TV aerial
- TV station with 230V, 12V and coax aerial sockets
- Dual fuel gas and 230V mains water heater
- Dual fuel 3KW gas and 2KW mains ducted air heating