



**OUR EXCLUSIVE LUXURY RANGE** NCORPORATING



xplore avanté affinity crusader Buccaneer



STRO z G LIG ΗT O RY

**OF CARAVAN** CONSTRUCTION SYSTEM FOR A NEW GENERATION THE REVOLUTIONARY



The revolutionary construction system for a new generation of caravan

### From Concept to Reality - an innovation 3 years in the making

Working with Henkel, the world renowned structural bonding specialists, Elddis has created the first fully bonded touring caravan. This world-class construction system is used on Formula 1 racing cars, super yachts and is even used to bond the wings to aeroplanes. And now Elddis caravans are built using the same pioneering and proven technology - **SoLiD**.

### SoLiD is strong

Our caravans have more integrity and rigidity by spreading stresses and strains evenly across all joints.

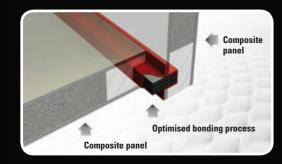
### SoLiD is light

The new construction system enables us to make not only stronger, but lighter caravans - allowing us to add even more class-leading specification whilst maintaining our lightweight advantage.

### SoLiD is dry

With over 90% fewer exterior screws, this new construction creates an impervious barrier to water ingress, backed by our industry-leading 10 Year Water Ingress Warranty.

All Elddis touring caravan ranges are now built using our exclusive, industry-leading SoLiD structural bonding system.





To prove the strength of **SoLiD** construction, we towed a twin axle Crusader loaded to a hefty 1900kgs MTPLM... using a box made using **SoLiD** construction.



### **Elddis**





Find out more about
Elddis's unique and
exclusive SoLiD
construction. Watch our
video online today:
www.elddis.co.uk

exclusive to







## Experience the BPW difference

Elddis touring caravans come with world-renowned BPW technology, designed for better functionality, greater safety and the ultimate towing experience

- Fast Coupling WS3000 Winterhoff Stabiliser\* with class-leading pitch and swing control; easy one-handed operation; greater towing performance – and no special towbar required.
- Swing Vtec Chassis for improved stability in all conditions and an improved towing experience.
- Endurance tested on the toughest of Europe's test tracks, simulating 5 years of punishing usage. Elddis caravans remain safe, undamaged and still looking great.

Visit: www.elddis.co.uk/bpw-technology for more information on the BPW features and benefits found on all Elddis caravan ranges.

\*Winterhoff stabiliser comes as standard on all Elddis and Buccaneer models, excluding Xplore. Available on the Elddis Xplore range as an optional extra as part of the SE pack.









Find out more about
Elddis and BPW's
exclusive partnership and
watch our endurance
track testing online at:
www.elddis.co.uk



### THE PREFERRED CHOICE OF INDUSTRY EXPERTS.

"Hitching is quicker and easier"

"Superior ride quality"

"Outstanding stability control"

"All-round better driving comfort"



iDC Intelligent Drive Control works like the electronic stability programme (ESP) in your car, detecting and eliminating any critical snaking of your caravan in unfavourable driving conditions. The ultimate in safety and stability.

COMES AS STANDARD ON AFFINITY,
CRUSADER AND BUCCANEER MODELS AND
AS AN OPTION ON AVANTE AND XPLORE







05



Class-leading new technology in partnership with Whale®





### Highflow submersible pump with unique IC Intelligent Control and inline filter

### A new innovation in water system control

- No need for pressure switch adjustment
- Detects when water has run out and turns off pump
- Stops pump pulsating at high voltages
- Stops pump running continuously at low voltages
- Protects the pump for longer life
- Helps lengthen the battery life





External location, more internal living space

Discreet and compact design
 Voted Top 'Caravan Innovation of the Year' by caravanners



More hot water and faster heat-up times

### Rapid-Heat water systems

- 8L capacity tank in Xplore
   heats entire tank in 12 mins
- Class-leading 13L high capacity tank in Avante
- 2 showers from 20 min heat-up time
- Works on gas or electricRetains heat


for longer

it on 

xplore
avanté













**Elddis** 

## What's new for 2013

Here are just a few of the exciting innovations new to Elddis this season





## Budget without compromise

the award winning, innovative, lightweight range















The Elddis Xplore is the most innovative lightweight value caravan range available today.

The multi-award-winning range features layouts unique and exclusive to Elddis and some of the very lightest caravans in the UK.

Every model is compact and easy-to-tow with virtually any car, yet the Xplore's diminutive size belies the spacious and ingenious storage within.

The Xplore range boasts features and specification to outclass its competitors, yet comes at a very affordable price ... no wonder the Elddis Xplore is synonymous with exceptional value for money.



All Elddis caravans and motorhomes are engineered and built using our unique and exclusive SoLiD technology



All Elddis Xplore models have been awarded Grade III Thermal Insulation for safe and comfortable touring in all weather conditions



Elddis caravans are built on industry-leading BPW chassis and running gear



2 NEW LAYOUTS FOR 2013 SEASON





# Hot showers on demand with the Whale® water heate

## Stylish hard wood locker doors with positive locking and class-leading storage







### Key features & benefits

- Class-leading & industry-leading BPW Swing
   V-tec chassis for superior towing stability
   (includes easy hitch operation)
- Class-leading GRP underskin to caravan floor providing a water resistant barrier
- Class-leading & unique space-saving Whale®
  heating runs on gas or electric with quiet
  night-time setting, with ducted heating
  throughout, including bathrooms
- **NEW** Unique rapid heat up 8L Whale® water heater
- **NEW** Class-leading & unique highflow submersible pump with intelligent controller and inline filter turns the pump off when the water runs out
- NEW Class-leading exterior 2-part door and fly screen with inbuilt storage
- Stylish shaped double-glazed opening windows with night ventilation position
- NEW Class-leading & unique stylish 'Noce

  Prosecco' real hardwood ash locker doors with positive locking catches

- Deep storage cupboards
- NEW Avtex high gain, omni-directional aerial with FM, AM, MW & LW - receives digital and analogue signal
- Class-leading fully protected mains electric system with up to five 240V sockets - more than any other caravan manufacturer
- Domestic size separate oven and grill with spark ignition and dedicated pan storage (Space-saving combination oven and grill in 302 & 304)
- Domestic style fridge freezer with large storage capacity (112L)
- 3 burner gas hob including high speed multifunction burner (for wok or large frying pan), spark ignition, flame failure protection and durable cover creating additional work surface
- **NEW** Durable granite effect worktops
- NEW Living room chest of drawers with occasional table (excludes 302 and 304)

### xplore

## What our Customers say:

"Perfect...a must see for anyone looking to buy their first caravan"

"Ticks all the boxes"

"Build quality is sound"

"Towing is effortless"

"Would recommend the Xplore to anyone"















www.elddis.co.uk connect with us

- Class-leading & unique, space-saving Whale® heating - runs on gas or electric with quiet night-time setting with ducted heating throughout, including bathrooms
- GRADE III THERMAL INSULATION for guaranteed all weather comfort
- Stylish shaped double-glazed opening windows with night ventilation position
- Co-ordinating headboard for greater comfort and style
- Comfortable fixed beds with sprung mattresses (Xplore 504)
- High bed frame with easy-lift gas struts for improvedaccess storage (fixed beds)
- Privacy curtains or room dividers (304, 504, 505, 530)
- Rooflight with pleated blind and separate flyscreen
- Fully opening spring-assisted beech slat bases on all bunks and beds for easy access
- Seat backrest ventilation boards
- Easy clean Seitz blinds and flyscreens to all windows

### New exterior including:

- NEW Class-leading exterior 2-part door and fly screen with in-built storage
- Awning light above door
- Stylish wheel trims
- Moulded stonechip resistant GRP front panel with single panoramic opening window
- Rear quarter panel and lights

### Stylish interior including:

- NEW Class-leading, unique & stylish 'Noce Prosecco' real hardwood ash locker doors with positive locking catches
- **NEW** Luxurious 'Alpine' sprung upholstery, with co-ordinating scatter cushions as standard
- **NEW** Durable granite effect worktops
- Removable luxurious 'Moorland Twist' carpet runner
- Twin curtain track for improved hanging and ease of use
- 12V corner feature lighting
- 'Chocolate' bamboo-effect easy clean heavy-duty vinyl
- Matt nickel finish handles (excluding bathroom door)
- Aluminium bunk ladders (505)

- **NEW** Unique rapid heat up 8L Whale® water heater
- NEW Class-leading & unique highflow submersible pump with intelligent controller and inline filter - turns the pump off when the water runs out
- Fully lined shower cubicle (Xplore 504 and 530)
- Unique space-saving bathroom with concealed sink and tap, folding shower screen with adjustable shower head (Xplore 505)
- Domestic style bathroom door with high quality privacy lock
- Vanity storage unit and mirror
- Class-leading external wet locker access to shower hose (hot and cold water) - great for hosing down outside (302 only)
- Polished chrome fittings, mixer taps and separate shower
- Electric flush toilet (manual flush in Xplore 302)

- Domestic size separate oven and grill with spark ignition and dedicated pan storage (Space-saving combination oven and grill in 302 & 304)
- Domestic style fridge freezer with large storage capacity
- 3 burner gas hob including high speed multi-function burner (for wok or large frying pan), spark ignition, flame failure protection and durable cover creating additional work surface
- Stainless steel sink and removable drainer
- Deep storage cupboards
- Polished chrome fittings and taps
- Modern anthracite kitchen splashback

- NEW Avtex high gain, omni-directional aerial with FM, AM, MW & LW - receives digital and analogue signal
- TV points with dedicated locations for comfortable viewing (230V, 12V and aerial connection)
- **NEW** Living room chest of drawers with occasional table (excludes 302 and 304)
- Free standing dining table with dedicated storage location
- L-Shape lounge with picture window (Xplore 302 and 304)

- Class-leading & industry-leading BPW Swing V-tec chassis for superior towing stability (includes easy hitch operation)
- Class-leading GRP underskin to caravan floor providing a water resistant barrier
- Class-leading, fully protected mains electric system with up to five 240V sockets - more than any other caravan manufacturer
- Exterior access battery box with mains electric inlet (battery not included)
- A-Frame cover with plug tidies
- Entrance step and entrance mat
- 12V control panel with battery status meter, awning light, 12V master, lighting and water pump switches
- Power-saving fluorescent ceiling lights in living and washroom areas
- · Halogen adjustable downlights in lounge and sleeping areas
- Fluorescent lights in kitchen
- Seat bases with space underneath for ample storage of larger, bulky items
- 13-pin 12V car connector
- 25 meter mains hook-up cable
- Inboard semi-rigid fresh water pipes
- Large bore under-slung rigid waste pipes with new offside outlet
- 20 Amp switchmode charger / transformer

- CRiS identity number etched to windows and caravan chassis
- High security external door locks with single key operation
- All models comply with British and European safety standards as independently verified by the National Caravan Council (NCC)
- Concealed security data chip within caravan construction
- Carbon Monoxide (CO) alarm
- · Compartment for 2 gas bottles, with fitted gas regulator
- Isolation taps for all gas appliances

### 

### **NOW LIGHTER**

Xplore 504

Single axle

4 berth

### Single axle

2 berth

Single axle

4 berth

Interior Length: 3200mm / 10'6" Plated MTPLM: 929kgs / 18.24cwt

Interior Length: 3800mm / 12'6"

Plated MTPLM: 1044kgs / 20.55cwt



### Xplore 505

Single axle 5 berth Interior Length: 5474mm / 18'0" Plated MTPLM: 1332kgs / 26.16cwt

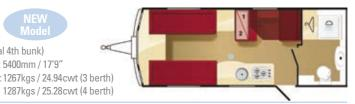
Interior Length: 5599mm / 18'5"

Plated MTPLM: 1315kgs / 25.83cwt



### Xplore 530

Single axle 3 berth (optional 4th bunk) Interior Length: 5400mm / 17'9" Plated MTPLM: 1267kgs / 24.94cwt (3 berth)



### Options for 2013 season

- Xplore SE pack (Winterhoff stabiliser, alloy wheels, steel spare wheel & carrier and CD player with MP3 connectivity and speakers)
- Alternative soft furnishings
- Alternative soft furnishings in Aquaclean®- A unique molecular coating is applied to Aquaclean® fabrics ensuring that even the toughest stains can be removed easily!
- Weight plate upgrade
- BPW Diamond Standard wheel lock
- Loose lay carpet & door mat in lieu of runner
- Luxury day covers for fixed-bed models includes 1 shaped duvet and 2 pillowcases and pillows, 2 co-ordinating scatter cushions and 1 co-ordinating throw
- BPW iDC for additional towing stability
- Memory foam mattress
- Dual fuel hob unit in lieu of 3 burner gas hob
- Wraparound front lounge seating (including 2 additional bolsters) not available to 302 and 304)
- 4 Berth bunk option (530 only)
- Robstop
- Additional shelving pack



'Alpine' upholstery standard in Xplore









**xplore** 







**Elddis Xplore range please** 

visit: www.elddis.co.uk























The Elddis Avante is a cool and contemporary touring caravan with an exciting line-up of single and twin axle options for the new season.

The new Avante features innovative and practical specification, sporty style and everything you need – all in a lightweight, versatile range at a competitive, affordable price.



All Elddis caravans and motorhomes are engineered and built using our unique and exclusive SoLiD technology



All Elddis Avante models have been awarded Grade III Thermal Insulation for safe and comfortable touring in all weather conditions



Elddis caravans are built on industry-leading BPW chassis and running gear All Elddis Avante models come with European Whole Vehicle Type Approval







## NEW & exclusive Avtex 16" LCD TV with integrated DVD, Freeview, CD, USB post, HDMI and PC monitor











### **Key features & benefits**

- NEW Class-leading & unique Avtex 16" LCD flat screen TV with integrated DVD player, built-in Freeview, CD player, USB port (which can be used to record and playback programmes), 2 HDMI inputs and PC monitor
- **NEW** Avtex high gain, omni-directional aerial with FM, AM, MW & LW, receives digital and analogue signal
- CD radio tuner with iPod and mp3 connectivity and speakers
- **NEW** 800W black gloss finish microwave, fully ventilated, with microwave isolation switch (selected models are fitted at a new lower height)
- **NEW** Dual fuel hob with spark ignition and 800W electric hotplate, three gas burners with durable glass cover / additional worktop
- **NEW** Craftsman built cabinetry with NEW interior locker door design in 'Noce Prosecco' wood with positive locking latches and contrasting two tone flush-fit kitchen units
- **NEW** Domestic style fridge freezer with large storage capacity 112L (189L large fridge freezer - Avante 636)
- Domestic size separate oven and grill with spark ignition, and dedicated pan storage cupboard
- Class-leading & unique space-saving Whale® heating - runs on gas or electric with quiet night-time setting with ducted heating throughout, including bathrooms
- NEW Class-leading & unique high capacity 13L Whale® water heater

- **NEW** Class-leading & unique highflow submersible pump with intelligent controller and inline filter - turns the pump off when the water runs out
- Class-leading & industry-leading BPW Swing V-tec chassis with Winterhoff stabiliser for outstanding towing performance and stability (no special tow bar required, includes easy hitch operation)
- Class-leading GRP underskin to caravan floor providing a water resistant barrier
- **NEW** Stylish exterior design with stonechipresistant GRP front panel with three opening double glazed windows
- **NEW** Class-leading easy access, wider acrylic gas locker with dual gas struts and large universal gas bottle storage
- UK manufactured 'Vulcan' sports alloy wheels
- Spare wheel and underslung carrier
- Class-leading 100% LED interior lighting, saving up to 80% battery consumption
- Fully protected mains electric system with up to seven 230V sockets - more than any other caravan manufacturer
- Fixed beds now measure up to 6'4" with co-ordinating headboard for greater comfort and style
- 6'5" headroom



"A lovely light and airy caravan"

"Really well equipped for family holidays"

"The Avante tows beautifully"

"This caravan is the business!"

















www.elddis.co.uk connect with us



- Class-leading & unique, space-saving Whale® heating - runs on gas or electric with quiet night-time setting with ducted heating throughout, including bathrooms
- GRADE III THERMAL INSULATION for guaranteed all weather comfort
- 6'5" headroom
- Privacy curtains or room dividers (except 462)
- Wide-opening spring-assisted beech slat bases on all bunks and beds for easy access
- Stylish shaped double-glazed opening windows with night ventilation position
- Easy clean Seitz blinds and flyscreens to all windows
- Comfortable fixed beds with luxury sprung mattresses
- High bed frame with easy-lift gas struts for improvedaccess storage (fixed beds)
- Fixed beds now measure up to 6'4" with co-ordinating headboard for greater comfort and style
- Heki tilting panoramic rooflight with pleated blind and separate flyscreen
- Seat backrest ventilation boards



### New exterior including:

- **NEW** Stylish exterior design with stonechip resistant GRP front panel with three opening double glazed windows
- **NEW** Class-leading easy access, wider acrylic gas locker with dual gas struts and large universal gas bottle storage UK manufactured 'Vulcan' sports alloy wheels
- Awning light above the door
- Exterior 2-part door with moulded interior liner, window, blind, flyscreen and waste bin
- **NEW** Side marker lights
- **NEW** Mud flaps
- **NEW** Curved ABS rear panel with streamline moulded rear light housing and LED high level brake light

### Stylish interior including:

- **NEW** Craftsman built cabinetry with NEW interior locker door design in 'Noce Prosecco' wood with positive locking latches and contrasting two tone flush-fit kitchen units
- Durable granite effect worktops
- **NEW** Contemporary interior design with luxurious 'Tia' sprung upholstery and co-ordinating scatter and bolster cushions
- Removable 'Tuftex Twist' luxurious loose fit carpet
- 'Chocolate' bamboo-effect easy clean heavy-duty vinyl flooring
- Twin curtain track for improved hanging and ease of use
  - Aluminium bunk ladders (to fixed bunk beds)

- **NEW** Class-leading & unique high capacity 13L Whale® water heater
- **NEW** Class-leading & unique highflow submersible pump with intelligent controller and inline filter - turns the pump off when the water runs out
- **NEW** Large 'Nouveau' bathroom sink with built in soap dish and chrome tap Vanity areas with LED downlighting, dedicated sockets for
- hairdryer and appliances (selected models) Domestic style bathroom door with high quality privacy lock
- Thetford electric flush toilet
- Fully lined shower cubicles with domestic style shower screen
- Polished chrome fittings, mixer taps and separate shower
- Domestic style bathroom cabinet
- Multi-positional rooflight in bathroom



### **NEW** Dual fuel hob with spark ignition and 800W electric hotplate, three gas burners with durable glass cover /

- **NEW** Domestic style fridge freezer with large storage capacity 112L (189L large fridge freezer - Avante 636)
- Domestic size separate oven and grill with spark ignition, and dedicated pan storage cupboard
- NEW 800W black gloss finish microwave, fully ventilated, with microwave isolation switch (selected models are fitted at a new lower height)
- Well lit kitchen work area

additional worktop

- Kitchen clear vision rooflight with flyscreen and blind
- Round, stainless steel sink with anti-slip removable drainer with dedicated storage
- Polished chrome fittings and taps
- Modern cream kitchen splashback

- NEW Class-leading & unique Avtex 16" LCD flat screen TV with integrated DVD player, built-in Freeview, CD player, USB port (which can be used to record and playback programmes), 2 HDMI inputs and PC monitor
- **NEW** Avtex high gain, omni-directional aerial with FM, AM, MW & LW - receives digital and analogue signal
- CD radio tuner with iPod and mp3 connectivity and speakers
- **NEW** Living room chest of drawers with occasional table, free standing table and dedicated storage
- TV points with dedicated locations for comfortable viewing (230V. 12V and aerial connection)

- Class-leading & industry-leading BPW Swing V-tec chassis with Winterhoff stabiliser for outstanding towing performance and stability (no special tow bar required, includes easy hitch operation)
- Class-leading GRP underskin to caravan floor providing a water resistant barrier
- **NEW** Reinforced step on hitch cover making windows easier to clean
- Spare wheel and underslung carrier
- Class-leading 100% LED interior lighting, saving up to 80% battery consumption
- Unique & exclusive 'Easy Glide' bed technology for easy bed conversion
- Class-leading fully protected mains electric system with up to seven 230V sockets - more than any other caravan manufacturer
- Class-leading full depth front lockers for additional storage
- Easy-access drop-down seat bases for bulky item storage
- 170° hinges for walk-in effect wardrobes with up to three hanging rails
- NEW 12V control panel with digital battery status meter, 12V master and pump switch
- Exterior access battery box with mains electric inlet (battery not included)
- Entrance step and removable mat with tray
- Fixing points for rear mounted 2 cycle 'Fiamma' carayan universal carrier and mounting rail
- 13-pin 12V car connector
- Inboard semi-rigid fresh water pipes
- Large bore under-slung rigid waste pipes with offside outlet
- 20 Amp switchmode charger / transformer
- 25 meter mains hook-up cable

- CRiS identity number etched to windows and caravan chassis
- High security external door locks with single key operation All models comply with British and European safety
- standards as independently verified by the National Caravan Council (NCC)
- Concealed security data chip within carayan construction
- Carbon Monoxide (CO) alarm
- Smoke alarm
- Compartment for 2 gas bottles, with fitted gas regulator
- Isolation taps for gas appliances

Interior Length: 4660mm / 15'3"

Interior Length: 5599mm / 18'5"

Interior Length: 5599mm / 18'5"

Interior Length: 5599mm / 18'5"

Alternative soft furnishings

230V socket in battery box

External gas barbecue point

Alarm system

Robstop

Wraparound front lounge seating

Omnivent in lieu of 400mm rooflight

BPW iDC for improved towing stability

Alternative soft furnishings in Aguaclean®- A unique molecular

coating is applied to Aquaclean® fabrics ensuring that even

the toughest stains can be removed easily!

Plated MTPLM: 1422kgs / 27.93cwt

Plated MTPLM: 1437kgs / 28.22cwt

Plated MTPLM: 1465kgs / 28.77cwt

Plated MTPLM: 1270kgs / 24.95cwt

Avante 462

Single axle

Avante 515

Single axle

Avante 540

Single axle

Avante 564

Single axle

4 berth

4 berth

5 berth

2 berth

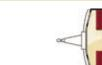
### **NOW LIGHTER**

### Avante 574 Single axle

Avante 576

Single axle

4 berth Interior Length: 5699mm / 18'8" Plated MTPLM: 1450kgs / 28.48cwt



6 berth Interior Length: 5699mm / 18'8" Plated MTPLM: 1483kgs / 29.13cwt

### Avante 624

Twin axle 4 berth Interior Length: 6060mm / 19'11"



Twin axle 6 berth

Luxury day covers for fixed-bed models - includes 1 shaped duyet

scatter cushions and 1 co-ordinating throw

3 Burner gas hob in lieu of dual fuel hob unit

Bike rack (2 bikes) Fiamma caravan universal

BPW Diamond Standard wheel lock for brake S2005-7

(2 on twin bed models) and 2 pillowcases and pillows, 2 co-ordinating

BPW Diamond Standard wheel locks for brake \$2005-7 comes with jack

Weight plate upgrade

Memory foam mattress

Additional shelving pack

Interior Length: 6250mm / 20'6" Plated MTPLM: 1639kgs / 32.19cwt

Plated MTPLM: 1582kgs / 31.08cwt



to a double bed.











Optional 'Linden' upholsterv



Optional 'Kento' Aquaclean® upholstery



water ingress warranty





visit: www.elddis.co.uk









in tune with the discerning caravanner















### **ALL NEW** affinity

The Elddis Affinity is a brand new range from Elddis, designed to delight the most discerning of caravanners.

The all-new Affinity is an exciting and totally unique range of single-axle lightweight, luxury touring caravans - all with ALDE's central and water heating system and all weighing in at less than 1500kgs MTPLM.

Despite its feather-light weight, the Affinity boasts an abundance of features as standard, quality craftsman-built cabinetry, and stylish detail inside and out – you can have it all ... and at a surprisingly affordable price!



All Elddis caravans and motorhomes are engineered and built using our unique and exclusive SoLiD technology



All Elddis Affinity models have been awarded Grade III Thermal Insulation for safe and comfortable touring in all weather conditions



Elddis caravans are built on industry-leading BPW chassis and running gear



All Elddis Affinity models come with European Whole Vehicle Type Approval

ALL-NEW RANGE FOR 2013 SEASON





# Class-leading up to 3KW 24hr programmable central and water heating









### **Key features & benefits**

- Class-leading Alde 24-hr programmable central and water heating system runs on gas, electric (up to 3KW) or both with digital display
- Class-leading & unique Avtex 16" LCD flat screen TV with integrated DVD player, built-in Freeview, CD player, USB port (which can be used to record and playback programmes), 2 HDMI inputs and PC monitor
- Class-leading & industry-leading BPW Swing V-tec chassis with Winterhoff stabiliser and iDC (Intelligent Drive Control) anti-snaking device for unrivalled towing performance and stability (no special tow bar required, includes easy hitch operation)
- Class-leading GRP underskin to caravan floor providing a water resistant barrier
- Alarm system with PIR (Passive Infra Red) and leg
- Class-leading & unique highflow submersible pump with intelligent controller and inline filter - turns the pump off when the water runs out
- CD radio tuner with iPod and mp3 connectivity and speakers
- · Avtex high gain, omni-directional aerial with FM, AM, MW & LW - receives digital and analogue signal
- External satellite point, 12V outlet with solar panel connectivity, aerial point and 230V external socket
- Class-leading wider acrylic gas locker with dual gas struts and large universal gas bottle storage

- LED large awning light with drip deflector above door
- External gas barbecue point
- Exterior access locker doors to all models
- Curved ABS rear panel with streamline moulded silver rear light inserts and LED high level brake
- UK manufactured 'Vulcan' sports alloy wheels
- Class-leading & luxurious 'Montego Birnbaun' craftsman built cabinetry with 24mm classleading locker construction and storage, with removable shelves and positive locking
- Illuminated cocktail cabinet with wine bottle and glass holders
- Dual fuel hob with spark ignition and 800W electric hotplate, three gas burners with durable glass cover / additional worktop
- Designer 'Night Sky' granite effect kitchen sink with integrated drainer and chopping board
- Class-leading 100% LED interior lighting, saving up to 80% battery consumption
- Class-leading fully protected mains electric system with up to seven 230V sockets - more than any other caravan manufacturer
- 6'5" headroom

### **ALL NEW** affinity



Meet the designers behind our all-new Affinity range: www.elddis.co.uk















### www.elddis.co.uk connect with us

- GRADE III THERMAL INSULATION for guaranteed all weather comfort
- Class-leading Alde 24-hr programmable central and water heating system runs on gas, electric (up to 3KW) or both with digital display
- 6'5" headroom
- Privacy curtains or room dividers
- Wide-opening spring-assisted beech slat bases on all bunks and beds for easy access
- Stylish shaped double-glazed opening windows with night ventilation position
- Easy clean blinds and flyscreens to all windows
- Comfortable fixed beds with luxury sprung mattresses
- High bed frame with easy-lift gas struts for improvedaccess storage (fixed beds)
- Fixed beds now measure up to 6'4" with co-ordinating headboard for greater comfort and style
- Heki tilting panoramic rooflight with pleated blind and separate flyscreen
- Seat backrest ventilation boards for even heat distribution

### New exterior including:

- Stylish exterior design with stonechip resistant GRP front panel with three opening double glazed windows
- Class-leading wider acrylic gas locker with dual gas struts and large universal gas bottle storage
- UK manufactured 'Vulcan' sports alloy wheels
- LED large awning light with drip deflector above door
- Side marker lights
- Exterior 2-part door with moulded interior liner, window. blind, flyscreen and waste bin
- Mud flaps
- Curved ABS rear panel with streamline moulded silver rear light inserts and LED high level brake light

### Stylish interior including:

- Class-leading luxurious 'Montego Birnbaun' craftsman built cabinetry with 24mm class-leading locker construction and storage, with removable shelves and positive locking
- Luxurious granite effect deep worktops
- Elegant interior design and luxurious 'Tivoli' sprung upholstery, with co-ordinating scatter and bolster cushions as standard
- Removable 'Deepdale Stone' luxurious loose fit carpet
- 'Chocolate' bamboo-effect easy clean heavy-duty vinyl
- Twin curtain track for improved hanging and ease of use

- · Dual fuel hob with spark ignition and 800W electric hotplate, three gas burners with durable glass cover / additional
- Designer 'Night Sky' granite effect kitchen sink with integrated drainer and chopping board
- 112L Domestic style fridge with large storage capacity
- Domestic size separate oven and grill with spark ignition and dedicated pan storage cupboard 800W black gloss finish microwave, fully ventilated, with
- microwave isolation switch (selected models are fitted at a new lower height)
- · Dedicated cutlery tray
- External gas barbecue point
- Well lit kitchen work area
- Kitchen clear vision rooflight with flyscreen and blind
- Polished chrome fittings and taps
- Modern cream kitchen splashback

- Class-leading & unique Avtex 16" LCD flat screen TV with integrated DVD player, built-in Freeview, CD player, USB port (which can be used to record and playback programmes), 2 HDMI inputs and PC monitor
- Avtex high gain, omni-directional aerial with FM, AM, MW & LW - receives digital and analogue signal
- External satellite point, 12V outlet with solar panel connectivity, aerial point and 230V external socket
- CD radio tuner with iPod and mp3 connectivity and
- Illuminated cocktail cabinet with wine bottle and glass
- Living room chest of drawers with occasional table, free standing table and dedicated storage
- TV points with dedicated locations for comfortable viewing (230V, 12V, satellite and aerial connection)

### Class-leading & unique highflow submersible pump with intelligent controller and inline filter - turns the pump off when the water runs out

- · Large 'Nouveau' bathroom sink with built in soap dish and chrome tap
- Vanity areas with LED downlighting, dedicated sockets for hairdryer and appliances (selected models)
- Domestic style bathroom door with high quality privacy lock
- Thetford electric flush toilet
- Fully lined shower cubicles with domestic style shower
- · Polished chrome fittings, mixer taps and separate shower
- Heating and towel hanging in all bathrooms Domestic style bathroom cabinet
- Multi-positional rooflight in bathroom

- Class-leading & industry-leading BPW Swing V-tec chassis with Winterhoff stabiliser and iDC (Intelligent Drive Control) anti-snaking device for unrivalled towing performance and stability (no special tow bar required, includes easy hitch operation)
- Class-leading GRP underskin to caravan floor providing a water resistant barrier
- Class-leading 100% LED interior lighting, saving up to 80% battery consumption Reinforced step on hitch cover making windows easier to
- Unique & exclusive 'Easy Glide' bed technology for easy
- Class-leading, fully protected mains electric system with up to seven 230V sockets - more than any other caravan manufacturer
- Spare wheel and underslung carrier

bed conversion

- Exterior access locker doors to all models
- Easy-access drop-down seat bases for bulky item storage
- Class-leading full depth front lockers for additional storage space
- Class-leading 170° hinges for walk-in effect wardrobes with up to three hanging rails
- 12V control panel with digital battery status meter, 12V master and pump switch
- Entrance step and removable mat with tray
- Exterior access battery box with mains electric inlet (battery not included)
- Fixing points for rear mounted 2 cycle 'Fiamma' caravan universal carrier and mounting rail
- 13-pin 12V car connector
- Inboard semi-rigid fresh water pipes
- Large bore under-slung rigid waste pipes with offside outlet
- 20 Amp switchmode charger / transformer
- 25 meter mains hook-up cable

- Alarm system with PIR (Passive Infra Red) and leg sensor
- CRiS identity number etched to windows and caravan chassis
- High security external door locks with single key operation
- All models comply with British and European safety standards as independently verified by the National Caravan Council (NCC)
- Concealed security data chip within caravan construction
- Carbon Monoxide (CO) alarm
- Smoke alarm
- · Compartment for 2 gas bottles, with fitted gas regulator
- Isolation taps for gas appliances



2 berth Interior Length: TBC Plated MTPLM: TBC

3 berth (optional 4th bunk)

Interior Length: 5599mm / 18'5'

Plated MTPLM: 1450kgs / 38.48cwt (3 berth)

1470kgs / 28.93cwt (4 berth)

Single axle



- 漢書

### Single axle 4 berth





Plated MTPLM: 1450kgs / 28.48cwt



ALL MODELS UNDER

1500 KGS MTPLM

INCLUDING //Alde




Interior Length: 5699mm / 18'8" Plated MTPLM: 1450kgs / 28.48cwt



### Single axle

4 berth Interior Length: 5699mm / 18'8'

Plated MTPLM: 1496kgs / 29.38cw





Options for 2013 season

Omnivent in lieu of 400mm rooflight

Alternative soft furnishings

- Leather wraparound front lounge seating
- BPW Diamond Standard wheel lock for brake S2005-7
- Robstop
- Weight plate upgrade Memory foam mattress
- 3 Burner gas hob in lieu of dual fuel hob unit
- Luxury day covers for fixed-bed models includes 1 shaped duvet (2 on twin bed models) and 2 pillowcases and pillows, 2 co-ordinating scatter cushions and 1 co-ordinating throw
- Suretrack® Thatcham approved category 7 tracker (includes first 12 months subscription)

Alternative soft furnishings in Aquaclean®- A unique molecular coating is applied

to Aquaclean® fabrics ensuring that even the toughest stains can be removed easily!

- 4 Berth option (530 only)
- Telemetry link to Alde central heating
- Bike rack (2 bikes) Fiamma caravan universal Additional shelving pack



'Tivoli' upholstery standard in Affinity











Optional 'Cardinal Mirage' leather upholstery with 'Linden' accessories (fixed bed models)





Please refer to the accompanying guide for latest prices, options and full technical specifications. For more information on the **Elddis Affinity range please** visit: www.elddis.co.uk



















## Different

intelligent engineering and stylish detail









The Elddis Crusader is synonymous with style and sophistication. This luxury touring caravan range is best in class!

From the sporty, head-turning exterior to the impressive and lavish interior -no other caravan looks or feels like a

The Crusader boasts innovation in every detail and offers unique and classleading specification as standard, with space and practicality in abundance.

The Crusader's class-leading, craftsman-built cabinetry exudes unparalleled quality, whilst maintaining its competitive lightweight edge.

This is the first and only choice for all serious caravan connoisseurs!



All Elddis caravans and motorhomes are engineered and built using our unique and exclusive SoLiD technology













## Illuminated cocktail cabinet with bottle and glass holders















### **Key features & benefits**

- NEW Alde 24-hr programmable central and water heating system runs on gas, electric (up to 3KW) or both with digital display
- Avtex 16" LCD flat screen TV with integrated DVD player, built-in Freeview, CD player, USB port (which can be used to record and playback programmes), 2 HDMI inputs and PC monitor
- Class-leading & industry-leading BPW Swing V-tec chassis with Winterhoff stabiliser and iDC (Intelligent Drive Control) anti-snaking device for unrivalled towing performance and stability (no special tow bar required, includes easy hitch operation)
- **NEW** One piece GRP sides for ultimate resistance to minor damage
- Class-leading GRP underskin to caravan floor providing a water resistant barrier
- Class-leading luxury memory foam mattress with Coolmax® technology (fixed beds)
- Alarm system with PIR (Passive Infra Red) and leg sensor
- Flush-fit double-glazed privacy side windows with night ventilation position, easy clean blinds and flyscreens
- Class-leading wider acrylic gas locker with dual gas struts and large universal gas bottle storage
- UK manufactured 'Vulcan' sports alloy wheels
- Multi-speed omnivent (extracts and blows air)

- 189L large domestic style fridge freezer (excl. Shamal 112L fridge)
- Dual fuel hob with spark ignition and 800W electric hotplate, three gas burners with durable glass cover / additional worktop
- NEW Class-leading & unique highflow submersible pump with intelligent controller and inline filter turns the pump off when the water runs out (not required when the water tank option is taken)
- Class-leading & contemporary 'Noce Prosecco' craftsman built cabinetry with 24mm classleading locker construction and storage, with removable shelves and positive locking
- Illuminated cocktail cabinet with wine bottle and glass holders
- Class-leading 100% LED interior lighting, saving up to 80% battery consumption
- External satellite point, 12V outlet with solar panel connectivity, aerial point and 230V external socket
- NEW Avtex high gain, omni-directional aerial with FM, AM, MW & LW - receives digital and analogue signal
- CD radio tuner with iPod and mp3 connectivity and speakers
- 6'5" headroom
- Fully lined domestic style shower cubicles with LED feature lighting (Supersirocco, Tempest EB, Supercyclone)

### crusader

## What our Customers say:

"The Crusader has everything - best layout, best interior"

"Stunning inside and out"

"We love our Crusader
- stylish, spacious and
comfortable"

"The best caravan we've ever

"We'd highly recommend to anyone"













GRADE III THERMAL INSULATION for guaranteed all weather comfort

- NEW Alde 24-hr programmable central and water heating system runs on gas, electric (up to 3KW) or both with digital
- Flush-fit double-glazed privacy side windows with night ventilation position, easy clean blinds and flyscreens
- Class-leading, luxury memory foam mattress with Coolmax<sup>®</sup> technology (fixed beds)
- High bed frame with easy-lift gas struts for improved-access storage (fixed beds)
- Fixed beds now measure up to 6'4" with co-ordinating headboard for greater comfort and style
- 6'5" headroom
- 7'6" overall width
- Heki Deluxe large tilting panoramic rooflight with pleated blind and separate flyscreen
- Wide-opening spring-assisted beech slat bases on all bunks and beds for easy access
- Seat bases with front access and space for bulky items
- Seat backrest ventilation boards for even heat distribution
- Privacy curtains or room dividers



### New exterior including:

- · Stylish exterior design with stonechip resistant GRP front panel, and chrome effect grab handles
- NEW Class-leading wider acrylic gas locker with dual gas struts and large universal gas bottle storage
- UK manufactured 'Vulcan' sports alloy wheels
- LED large awning light with drip deflector above door
- Side marker lights
- Larger 2-part GRP entrance door, with window blind, flyscreen and waste bin
- Mud flaps
- ABS rear panel with stream lined moulded silver light inserts, twin reverse and fog lights and LED high mounted brake lights
- Three opening flush fit double glazed front windows with protective rain shield

### Stylish interior including:

- · Class-leading, contemporary 'Noce Prosecco' craftsman built cabinetry with 24mm class-leading locker construction and storage, with removable shelves and positive locking
- Luxurious granite effect deep worktops
- Sumptuous interior design and luxurious 'Linden' sprung upholstery, with co-ordinating scatter and bolster cushions
- Removable 'Everest Twist' luxurious loose fit carpet
- · 'Chocolate' bamboo-effect easy clean heavy-duty vinyl flooring
- Twin curtain track for improved hanging and ease of use
- Aluminium bunk ladders (to fixed bunk beds)

- Multi-speed omnivent (extracts and blows air)
- 189L large domestic style fridge freezer (excl. Shamal 112L
- Designer 'Night Sky' granite effect kitchen sink with concealed storage, integrated drainer and chopping board
- Domestic size separate oven and grill with spark ignition, and dedicated pan storage cupboard (2 shelves and oven light) Dual fuel hob with spark ignition and 800W electric hotplate,
- three gas burners with durable glass cover / additional worktop 800W black gloss finish microwave, fully ventilated, with microwave isolation switch (selected models are fitted at a new lower height)
- Substantial pull-out kitchen storage baskets (Shamal, Supersirocco, Supercylone)
- External gas barbecue point
- Kitchen locker doors with positive locking catches
- Pull-out worktop extension (Shamal, Supersirocco, Supercylone)
- Dedicated cutlery tray
- Polished chrome fittings and taps
- Well lit kitchen work area
- Modern cream kitchen splashback



- NEW Avtex 16" LCD flat screen TV with integrated DVD player. built-in Freeview, CD player, USB port (which can be used to record and playback programmes), 2 HDMI inputs and PC monitor
- . NEW Avtex high gain, omni-directional aerial with FM, AM, MW & LW - receives digital and analogue signal
- · External satellite point, 12V outlet with solar panel connectivity, aerial point and 230V external socket
- CD radio tuner with iPod and mp3 connectivity and speakers
- Illuminated cocktail cabinet with wine bottle and glass holder NEW Class-leading 4 drawer chest unit with pull-out table for
- occasional dining TV points with dedicated locations for comfortable viewing
- (230V, 12V, satellite and aerial connection)
- Free standing dining table extension with dedicated storage
- Class-leading dedicated area for Freeview/Satellite connection (box not included)



- Alarm system with PIR (Passive Infra Red) and leg sensor
- · CRiS identity number etched to windows and caravan chassis
- High security external door locks with single key operation
- All models comply with British and European safety standards as independently verified by the National Caravan Council
- Concealed security data chip within carayan construction Carbon Monoxide (CO) alarm
- Smoke alarm
- Compartment for 2 gas bottles, with fitted gas regulator
- Isolation taps for gas appliances

- . NEW Class-leading & unique highflow submersible pump with intelligent controller and inline filter - turns the pump off when the water runs out (not required when the water tank option is
- Fully lined domestic style shower cubicles with LED feature lighting (Supersirocco, Tempest EB, Supercyclone)
- Fully lined shower cubicles with domestic style shower screen (Shamal, Cyclone, Superstorm)
- Thetford toilet with auto-fill water system and electric flush Granite effect bathroom vanity basin with splashback (end...) bathrooms)
- Vanity areas with LED downlighting, dedicated sockets for hairdryer and appliances (selected models)
- Heating and towel hanging in all bathrooms Domestic style bathroom cabinet
- Full length dressing mirror (selected models) Polished chrome fittings, mixer taps and separate shower taps
- Domestic style bathroom door with high quality privacy lock
- Multi-positional rooflight with flyscreen and blind



- · Class-leading, industry-leading BPW Swing V-tec chassis with Winterhoff stabiliser and iDC (Intelligent Drive Control) antisnaking device for unrivalled towing performance and stability (no special tow bar required, includes easy hitch operation)
- Class-leading GRP underskin to caravan floor providing a water resistant barrier
- NEW One piece GRP sides for ultimate resistance to minor Class-leading 100% LED interior lighting, saving up to 80%
- battery consumption Reinforced step on hitch cover making windows easier to clean
- Unique & exclusive 'Easy Glide' bed technology for easy bed
- Spare wheel and underslung carrier Up to three exterior access locker doors
- Exterior access battery box with mains electric inlet (battery not)
- Easy to use front window shelf electrical sockets (with USB) charger)
- 170° hinges for walk-in effect wardrobes with up to three hanging rails
- Class-leading full depth front lockers for additional storage space
- Shock absorbers
- 13-pin 12V car connector
- Entrance step and removable mat with trav
- 12V control panel with digital battery status meter, 12V master and pump switch
- Class-leading, fully protected mains electric system with up to seven 230V sockets - more than any other caravan manufacturer
- 20 Amp switchmode charger / transformer 25 meter mains hook-up cable
- Fixing points for rear mounted 2 cycle 'Fiamma' caravan universal carrier and mounting rail
- Inboard semi-rigid fresh water pipes
- Large bore under-slung rigid waste pipes with offside outlet



Interior Length: 5800mm / 19'0"

Interior Length: 6340mm / 20'10"

Interior Length: 6340mm / 20'10"

Plated MTPLM: 1770kgs / 34.76cwt

Plated MTPLM: 1725kgs / 33.88cwt

Plated MTPLM: 1644kgs / 32.29cwt

Shamal

4 berth

Cyclone

Twin axle

**Supercyclone** 

Twin axle

4 berth

4 berth

Single axle

### Supersirocco

Twin axle 4 berth Interior Length: 6340mm / 20'10" Plated MTPLM: 1760kgs / 34.57cwt



**NOW LIGHTER** 

### Superstorm

Twin axle 6 berth Interior Length: 6340mm / 20'10" Plated MTPLM: 1835kgs / 36.04cwt



6 berth

'Linden' upholstery

standard in Crusader





Interior Length: 6340mm / 20'10" Plated MTPLM: 1780kgs / 34.96cwt



### Options for 2013 season

- 3 Burner gas hob in lieu of dual fuel hob unit
- Dealer fit onboard water system / tank
- Alternative soft furnishings
- Alternative soft furnishings in Aguaclean<sup>®</sup> - A unique molecular coating is applied to Aquaclean® fabrics ensuring that even the toughest stains can be removed easily!
- Leather upholstery
- Robstop
- Dealer fit air conditioning
- Weight plate upgrade
- · Clear windows in lieu of privacy style windows
- Self seeking satellite dish
- Telemetry link to Alde central heating · BPW Diamond Standard wheel lock for
- brake S2504-7 Leather wraparound front lounge seating



Suretrack® Thatcham approved category 7

- tracker (includes first 12 months subscription)
- · Sprung mattress in lieu of memory foam mattress
- Luxury day covers for fixed-bed models - includes 1 shaped duvet (2 on twin bed models) and 2 pillowcases and pillows, 2 co-ordinating scatter cushions and 1 co-ordinating throw

Bike rack (2 bikes) Fiamma caravan

universal Wraparound front lounge seating









Optional 'Kento' Aguaclean® upholstery



Optional 'Cardinal Mirage' leather upholstery with 'Linden accessories (fixed bed models)





Please refer to the accompanying guide for latest prices, options and full technical specifications. For more information on the **Elddis Crusader range please** visit: www.elddis.co.uk









### Luxury beyond compare

a touring caravan like no other













### Buccaneer

Buccaneer is *the* most luxurious touring caravan in the UK.

The opulent Buccaneer range features class-leading design, inside and out, with more features as standard than *any* other caravan.

Whilst the Buccaneer is built on over 40 years of expert craftsmanship, it is a thoroughly modern caravan with unique and exciting features and innovations you simply won't find anywhere else.

The multi-award-winning Buccaneer goes from strength-to-strength – the epitome of the great British grand tourer!



All Elddis caravans and motorhomes are engineered and built using our unique and exclusive SoLiD technology



All Buccaneer models have been awarded Grade III Thermal Insulation for safe and comfortable touring in all weather conditions



Elddis and Buccaneer caravans are built on industry-leading BPW chassis and running gear




All Buccaneer models come with European Whole Vehicle Type Approval








## The remote control Heki sunroof closes automatically should it rain









### **Key features & benefits**

- NEW Alde 24-hr programmable central and water heating system runs on gas, electric (up to 3KW) or both with digital display and mobile phone connectivity, allowing you to turn the heating on/off remotely.
- Class-leading & industry-leading BPW Swing V-tec chassis with Winterhoff stabiliser and iDC (Intelligent Drive Control) anti-snaking device for unrivalled towing performance and stability (no special tow bar required, includes easy hitch operation)
- · Chassis with alloy wheels, heavy duty corner steadies (including big feet) and jockey wheel with nose weight indicator
- Diamond Standard wheel lock (single axle models include one wheel lock, twin axle models include two wheel locks and a jack)
- Alarm system with PIR (Passive Infra Red) and leg
- Suretrack® Thatcham approved category 7 tracker (includes first 12 months subscription)
- One piece GRP silver sides for ultimate resistance to minor damage
- Class-leading GRP underskin to caravan floor providing a water resistant barrier
- 40ltr onboard water tank giving 80ltr of continuous water supply (using water source auto changeover)
- . NEW Avtex 16" LCD flat screen TV with integrated DVD player, built-in Freeview, CD player, USB port (which can be used to record and playback programmes), 2 HDMI inputs and PC monitor
- Class-leading luxury memory foam mattress with Coolmax® technology (fixed beds)

- Motorised Heki 4 rain sensor (automatically closes when it rains) with integrated feature lighting and remote control
- Multi-speed omnivent (extracts and blows air)
- Dual fuel hob with spark ignition and 800W electric hotplate, three gas burners with chinchilla glass cover / additional worktop
- 189L large domestic style fridge freezer (excluding Corsair and Fluyt: 112L fridge)
- Sumptuous 'Montego Birnbaun' craftsman built cabinetry with 24mm class-leading locker construction and storage, with removable shelves and positive locking
- Luxurious granite effect deep worktops with polished Ash edge and concealed lighting underneath
- Class-leading 100% LED interior lighting, saving up to 80% battery consumption
- CD radio tuner with iPod and mp3 connectivity and speakers
- Ceramic toilet with electric flush from on-board water tank
- External Shower and Rinse<sup>®</sup> with hot and cold water mixer
- Flush-fit double-glazed privacy windows with night ventilation position, Duette pleated blinds and flyscreen
- External satellite point, 12V outlet with solar panel connectivity, aerial point and 230V external socket
- External gas barbecue point
- Aquasource waterline for direct connection to mains supply

### Buccaneer

### What our Customers say:

"The Buccaneer is fitted with so many gadgets, we want for nothing"

"An excellent caravan in every respect"

"There is no other caravan as complete as the Buccaneer"

"The very best caravan money can buy - nothing else comes close"













www.elddis.co.uk connect with us



GRADE III THERMAL INSULATION for quaranteed all weather comfort

- **NEW** Alde 24-hr programmable central and water heating system runs on gas, electric (up to 3KW) or both with digital display and mobile phone connectivity, allowing you to turn the heating on/off remotely.
- Flush-fit double-glazed privacy windows with night ventilation position, duette pleated blinds and flyscreen
- Motorised Heki 4 rain sensor (automatically closes when it rains) with integrated feature lighting and remote control
- Class-leading, luxury memory foam mattress with Coolmax<sup>®</sup> technology (fixed beds)
- High bed frame with easy-lift gas struts for improved-access storage (fixed beds)
- Fixed beds now measure up to 6'4" with co-ordinating headboard for greater comfort and style
- 6'5" headroom
- 7'6" overall width
- Wide-opening spring-assisted beech slat bases on all bunks and beds for easy access
- Seat bases with front access and space for bulky items
- Seat backrest ventilation boards for even heat distribution
- Concealed room dividers



### New exterior including:

- Stylish exterior design with stonechip resistant GRP front panel, and chrome effect grab handles
- **NEW** Class-leading wider acrylic gas locker with dual gas struts and large universal gas bottle storage
- Chassis with alloy wheels, heavy duty corner steadies (including big feet) and jockey wheel with nose weight indicator
- LED large awning light with drip deflector above door
- Side marker lights
- Larger 2-part GRP entrance door, with window blind, flyscreen and waste bin
- Mud flaps
- ABS rear panel with stream lined moulded silver light inserts, twin reverse and fog lights and LED high mounted brake lights
- Three opening flush fit double glazed privacy front windows with protective rain shield

### Stylish interior including:

- Sumptuous 'Montego Birnbaun' craftsman built cabinetry with 24mm class-leading locker construction and storage, with removable shelves and positive locking
- Luxurious granite effect deep worktops with polished Ash edge and concealed lighting underneath
- Stylish low level LED lighting
- Class-leading polished domestic stylish curtain poles
- Exquisite interior design and luxurious 'Hosana' sprung upholstery, with co-ordinating scatter and bolster cushions
- Luxurious deep pile stainguard 'Harvest Heathers' carpet
- · 'Chocolate' bamboo-effect easy clean heavy-duty vinyl flooring
- Twin curtain track for improved hanging and ease of use (front window only) (230V. 12V. satellite and aerial connection)

- Luxurious fully lined domestic style 'tiled effect' shower cubicle
- Granite effect bathroom vanity basin with splashback (end bathrooms)
- Ceramic toilet with electric flush from on-board water tank
- Vanity areas with LED downlighting, dedicated sockets for hairdryer and appliances (selected models)
- Heating and towel hanging in all bathrooms
- Domestic style bathroom cabinet
- Full length dressing mirror (selected models)
- Polished chrome fittings, mixer taps and separate shower taps
- Domestic style bathroom door with high quality privacy lock
- Multi-positional rooflight with flyscreen and blind
- External Shower and Rinse® with hot and cold water mixer

- Multi-speed omnivent (extracts and blows air)
- 189L large domestic style fridge freezer (excluding Corsair and Fluvt: 112L fridge)
- Black enamel finish sink with integral drainer and 'Chinchilla' glass cover
- Domestic size separate oven and grill with spark ignition, and dedicated pan storage cupboard (2 shelves and oven light)
- Dual fuel hob with spark ignition and 800W electric hotplate. three gas burners with chinchilla glass cover / additional
- 800W black gloss finish microwave, fully ventilated, with microwave isolation switch (selected models are fitted at a new lower height)
- Substantial pull-out kitchen storage baskets (Schooner, Clipper, Fluyt)
- External gas barbecue point
- Kitchen locker doors with positive locking catches
- Pull-out worktop extension (Fluvt. Schooner, Clipper, Corsair)
- Dedicated cutlery tray
- Polished chrome fittings and taps Modern cream kitchen splashback
- Well lit kitchen work area

- NEW Avtex 16" LCD flat screen TV with integrated DVD player, built-in Freeview, CD player, USB port (which can be used to record and playback programmes), 2 HDMI inputs and PC
- NEW Avtex high gain, omni-directional aerial with FM, AM, MW & LW - receives digital and analogue signal
- External satellite point, 12V outlet with solar panel connectivity. aerial point and 230V external socket
- CD radio tuner with iPod and mp3 connectivity and speakers
- Illuminated cocktail cabinet with wine bottle and glass holders NEW Class-leading 4 drawer chest unit with pull-out table for
- occasional dining Free standing dining table extension with dedicated storage
- · Class-leading dedicated area for Freeview/Satellite connection (box not included)
- TV points with dedicated locations for comfortable viewing

- · Class-leading & industry-leading BPW Swing V-tec chassis with Winterhoff stabiliser and iDC (Intelligent Drive Control) anti-snaking device for unrivalled towing performance and stability (no special tow bar required, includes easy hitch operation)
- Class-leading GRP underskin to caravan floor providing a water resistant barrier
- One piece GRP silver sides for ultimate resistance to minor 40ltr onboard water tank giving 80ltr of continuous water supply
- (using water source auto changeover) Aguasource waterline for direct connection to mains supply
- Waste Master
- Retractable clothes dryer in bathroom for small garments
- Class-leading 100% LED interior lighting, saving up to 80% battery consumption
- Reinforced step on hitch cover making windows easier to clean
- Unique & exclusive 'Easy Glide' bed technology for easy bed conversion
- Spare wheel and underslung carrier
- Up to three exterior access locker doors
- Exterior access battery box with mains electric inlet (battery not
- Easy to use front window shelf electrical sockets (with USB) charger)
- 170° hinges for walk-in effect wardrobes with up to three hanging rails and wardrobe light with sensor
- Class-leading full depth front lockers for additional storage
- Shock absorbers
- 13-pin 12V car connector
- Entrance step and removable mat with trav 12V control panel with digital battery and fresh water level
- status meter. 12V master and pump switch Class-leading fully protected mains electric system with up to
- seven 230V sockets more than any other caravan manufacturer
- 20 Amp switchmode charger / transformer
- 25 meter mains hook-up cable
- Fixing points for rear mounted 2 cycle 'Fiamma' caravan universal carrier and mounting rail
- Inboard semi-rigid fresh water pipes
- Large bore under-slung rigid waste pipes with offside outlet

- Alarm system with PIR (Passive Infra Red) and leg sensor Diamond Standard wheel lock (single axle models include one wheel lock, twin axle models include two wheel locks and a
- Suretrack® Thatcham approved category 7 tracker (includes first 12 months subscription)
- CRiS identity number etched to windows and caravan chassis High security external door locks with single key operation
- All models comply with British and European safety standards as independently verified by the National Caravan Council
- Concealed security data chip within caravan construction Carbon Monoxide (CO) alarm
- Smoke alarm Compartment for 2 gas bottles, with fitted gas regulator Isolation taps for gas appliances



### **NOW LIGHTER**

Corsair Single axle 4 berth

Interior Length: 5800mm / 19'0" Plated MTPLM: 1740kgs / 34.17cwt



Single axle 4 berth Interior Length: 5800mm / 19'0" Plated MTPLM: 1750kgs / 34.38cwt



### Caravel

Twin axle 4 berth Interior Length: 6340mm / 20'10" Plated MTPLM: 1890kgs / 37.12cwt



Twin axle 4 berth Interior Length: 6340mm / 20'10" Plated MTPLM: 1905kgs / 37.41cwt



### Clipper

Twin axle 4 berth Interior Length: 6340mm / 20'10" Plated MTPLM: 1895kgs / 37.22cwt



### Options for 2013 season

- Wraparound front lounge seating
- Alternative soft furnishings in Aquaclean®- A unique molecular coating is applied to Aquaclean® fabrics ensuring that even the toughest stains can be removed easily!
- Leather upholstery
- Leather wraparound front lounge seating
- Robstop
- Dealer fit air conditioning
- Clear windows in lieu of privacy style windows
- Self seeking satellite dish
- Luxury day covers for fixed-bed models includes 1 shaped duyet (2 on twin bed models and 2 pillowcases and pillows, 2 co-ordinating scatter cushions and 1 co-ordinating throw
- Sprung mattress in lieu of memory foam mattress

Bike rack (2 bikes) Fiamma caravan universal

- Weight plate upgrade
- Additional shelving pack












Optional 'Cardinal Mirage' leather upholstery with 'Assina' accessories (fixed bed models)







**Buccaneer range please visit:** 

www.elddis.co.uk









### Elddis has the largest choice of caravan layouts in the UK

All Elddis Upholstery Options





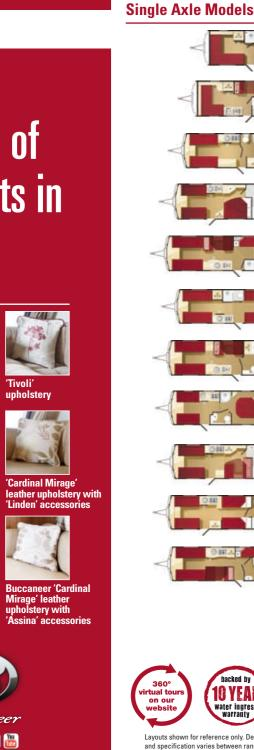


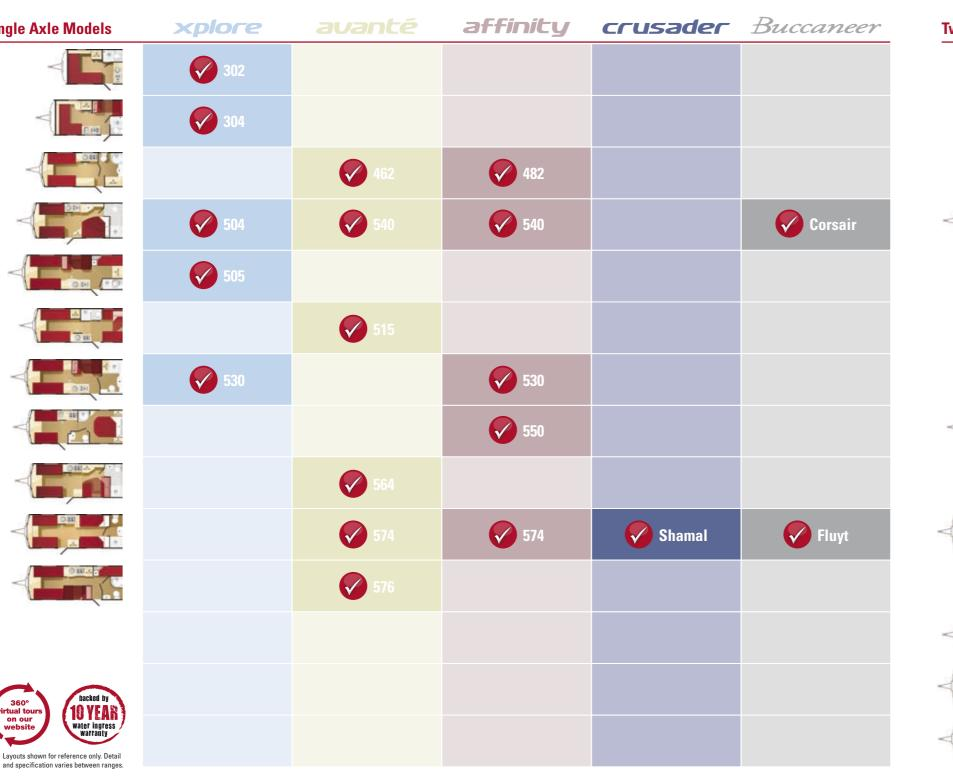




















The 2013 Elddis and Buccaneer touring caravan ranges, options and accessories are now available exclusively at our national network of approved retailers. Visit www.elddis.co.uk to find your nearest specialist supplier and to see 360° virtual tours, product reviews, news, offers and much more...

### www.elddis.co.uk connect with us







Every Elddis and Buccaneer caravan proudly carries the National Caravan Council (NCC) approved badge of quality. Elddis and Buccaneer are trademarks of The Explorer Group Limited. Company Registration No. 02433663 England & Wales. This brochure does not constitute an offer by Elddis. Elddis reserves the right to, and does alter from time to time, technical specifications, prices and model ranges as materials, model improvements and conditions require, and can accept no responsibility for discrepancies between these and subsequent models shown. This brochure is for guidance purposes only. Please be sure to check our full current and technical specifications with your retailer before placing your order. Please note that Approved Retailers are not the agents of Elddis. Accordingly they have no authority to bind Elddis or to make any representation or undertaking whatsoever on behalf of Elddis. Props shown in this brochure are for photographic purposes only, similar co-ordinating sets are available to purchase from your Elddis retailer. Elddis and Buccaneer products are covered against water ingress through any perincular the original date of purchase of a new product. This applies to transfer the unexpired term of the warranty cover (up to a maximum of six years commencing at the original date of purchase from new). Full Terms and Conditions, including service intervals and exclusions can be found on the Elddis Sustomer Care Team.