Hymermobil StarLine BETTER BY "STAR"





Bernhard Kibler is in charge of motorhomes at Hymer. He has been with the company since 1989.

Hymer Motorhomes

Always an original

For generations of holidaymakers, Hymer is the epitome of holidaying on wheels. And there is a good reason for this: Since the invention of the motorhome by Erwin Hymer in 1961, our vehicles have set standards and affect developments in this area of industry. Whatever class you are searching in: at Hymer you will always find the original.

We use this edge to offer you more – more choice, more comfort, more safety. Anyone who has been on the road in a Hymer motorhome will appreciate the difference. The thing that makes travelling a unique adventure here is the diversity of high quality details. And more than 50 years of experience that we draw upon to bring these details for you into perfect harmony.

You can gain a particularly good impression of this from the **new model year**. In the second half of this brochure you can find a detailed overview of the main equipment features, accompanied in each case by images and an explanation. This way, you can get to know the model series of your choice even better.

Of course, a description is no substitute for first-hand experience of the original. You should therefore take advantage of the opportunity at your Hymer trading partner to carefully look

around your dream vehicle and, better still, take it for a test drive. Our close-knit dealer and service network in Germany and Europe provides you with the assurance that there is always first-class support nearby.

A general overview of the Hymer model series can be seen on the next double page. Here, you can compare the from your Hymer trading partner or www.hymer.com. You can also order the latest catalogues from there for all of the models.

If, in addition, you are among the growing number of Facebook users, we would be delighted to hear about your journeys and experiences at www.facebook.com/hymerAG. Many of

"For us, the name Hymer is a bond. And for our customers a promise. These motorhomes offer the best performance and the best quality in any vehicle category."

Bernhard Kibler

basic features of our motorhomes easily and conveniently – as an initial orientation aid to determine which vehicles best match your individual requirements. Further information about all available floor layouts and equipment versions can be obtained as always

our customers contribute to this site on a regular basis and make it a lively and informative place to visit. You can find valuable tips covering the whole spectrum of holidaying on wheels with the original. Experience them yourself: the mobile homes from Hymer.

Hymer Motorhomes

Comfort for everyone's needs

		SPECIAL EDITIONS		THE MODEL SERIES		
VEHICLE MODEL	Model series	Van Premium 50	Tramp Premium 50	Exsis-i Premium 50	Compact	Tramp CL
	Features			0		
		The compact edition	The elegant edition	The streamline edition	The sporty companion	Simply spacious
	Profile	Sporty semi-integrated vehicle with exclusive design and additional equipment	Semi-integrated vehicle with exclusive design and comprehensive additional equipment	Agile integrated vehicle with additional equipment for even more living comfort	Compact semi-integrated vehicle with a high level of driving comfort for unlimited flexibility	Generous semi- integrated vehicle with a high level of driving and living comfort
	Chassis	•		•		(iii)
WEIGHT	Under 3500 kg					
	Over 3500 kg	-	-	-	-	-
WIDTH	≈ 2 m		-			_
	2.22 m	_	-	-	-	_
	2.35 m	_		-	-	Ø
EQUIPMENT	Multi-purpose double floor	-	-	-	-	-
	Winterised as standard	-			-	Ø
	Safety comes as standard at Hymer	+ + + AIRBAGS	+ + + ABS + +	+ ESP + + + EI	ECTRIC ADJUSTABL	E WINDOWS + +

From the compact semi-integrated to the integrated vehicles of the premium class, every Hymer motorhome model series has its own particular profile – and also offers you a diverse range of floor layouts and equipment options. Here, you can find the right vehicle to meet your individual desires and needs.

Exsis-i	B Class	StarLight	StarLine	B Class SL	Model series	
all a					Features	EL
The new lightness	The benchmark for mobile holidays	Easygoing pleasure	Better by "star"	Comfort without compromise		VEHICLE MODEL
Integrated vehicle of the 3-ton class with a very high level of driving and living comfort	Premium integrated vehicle with great amount of space and very high level of living comfort	Premium integrated vehicle under 3.5 tons with exclusive driving and living comfort	Premium integrated vehicle with heated double floor as well as exclusive driving and living comfort	Exclusive integrated vehicle with the highest level of comfort and particularly generous amount of space	Profile	
		(4)	(4)		Chassis	
			_	-	Under 3500 kg	WEIGHT
-					Over 3500 kg	
_	-	-	_	-	≈ 2 m	WIDTH
	_	-	_	_	2.22 m	
_					2.35 m	
_		-			Multi-purpose double floor	L
					Winterised as standard	UIPMENT
+ AIRBAGS + +	+ ABS + + + E	SP + + + ELECT	RIC ADJUSTABLE V	VINDOWS + + +	Safety comes as standard at Hymer	EQUI

Better by "star" – Nicer by far

Hymermobil StarLine

Experience new dimensions of comfort and safety! The Hymermobil StarLine with Mercedes-Benz platform fulfils the highest of demands in motorhome travel. As a "B-Class with star" it offers more living and storage space, more independence and greater driving comfort. And the new model generation has even more exclusive highlights as standard.

Night light with decentralised floor spotlights, electric seat height adjustment, comfortable multi-zone cold foam mattresses and hailstone-proof GFK roof coating are just a few of the high quality standard equipment details newly added to the Hymermobil StarLine 2013 model. They enhance the existing wide range of standard comfort and safety features that make this model series so unique. Better by "star" = Nicer by far – in all respects.

The excellent driving response of this motorhome is an experience in itself. The 163 HP turbo-diesel engine accelerates quietly and powerfully. As an option, a higher powered unit is also available with 190 HP and an automatic torque converter. The Mercedes-Benz rear-wheel drive ensures particularly good hill climbing ability and optimum traction response, even under full load. The intelligent electronic safety systems support the driver in critical situations with controlled braking and acceleration.

Three generous floor layouts are available, two of which have an open washroom with partition option, extra deep L-kitchen and flexible additional bench seat in the living area. In the rear, a choice can be made between two large single beds with means of connection or the luxury queen bed with access from 3 sides. In addition, all vehicles

High quality framed windows and multiple seals at all vehicle apertures keep cold bridges at bay. Additional protection against hailstones is provided on the waterproof PUAL roof by a layer of glassfibre reinforced plastic (GFK).

Likewise made from GFK is the weather-resistant, wood-free floor. With its highly effective Styrofoam in-

"With an all-round visibility, the two airbags,
daytime running lights and the integrated
electronic safety systems, this model series offers
outstanding road safety."

Thomas Buschle, Head of body construction team

have a 1.50 metre wide drop-down bed in the front that can be lowered right down

All floor layouts also feature the fully foamed Hymer PUAL wall structure that combines an optimal heat insulating effect with leak-tightness in a unique way.

sulation, it forms the basis of the heated multi-purpose double floor in the Hymer StarLine. This tried and tested construction concept is clever to the core: Protected within the floor are the water tanks and the entire onboard installation, including leisure batteries.









Hot air from the heating system keeps frost away from this void and also the practical stowage compartments between the substructure and floor surface. For the interior, this has a pleasant underfloor heating effect at the same time.

Winter compatibility and heating comfort have been implemented in all of the vehicles at the highest level. From the hot air curtain above the instrument panel up to the heating ducts all around the rear beds, a wide range of heat sources guarantee a well balanced, cosy

room temperature. Even the large rear garage and the maxi stowage compartment next to the driver's door are supplied with hot air from the powerful 6000 watt Truma heater. As an alternative to this standard feature, an ALDE hot water heater is also available if required.









Exclusive atmosphere: The Hymermobil StarLine offers plenty of room to move and high class equipment. The luxury table with quality real wood frame and the large selection of modern fabric designs go hand-in-hand with the bright, warm "Trentino" pearwood furniture finish.

Hymermobil StarLine



To ensure that independence is maintained, even over longer journeys, the spacious motorhome offers plenty of space for more than just clothing and utensils – there is also room in the multitude of deep, backwall-ventilated roof storage cupboards. The standard jumbo refrigerator also has an extremely generous design with a volume of 160 litres. Likewise the fresh water tank with 170 litres and the grey water tank with 140 litres. With the optional 100 litre fuel tank, the range of the vehicle can also be extended even further.

Embark on a journey of discovery and get to know the new Hymermobil

StarLine now. In the open and bright interior with warm "Trentino" pearwood furniture finish, a genuine "feel good" ambience awaits you with many exclusive equipment features. From the comfortable lounge seating group with 360 degree rotating table to the bright lighting with modern, energy-saving LED technology, everything is configured here for the highest level of comfort. No expense spared: Radio and TV preparation, night light, reading lamps and much more. Gain an impression yourself – on the following pages and at your Hymer trading partner.

"Perfect heat insulation and perfect heating technology equate to perfect interior temperatures.

In the Hymermobil StarLine, the difference can be felt in person." Wolfgang Narr, Pilot development for heating-ventilation-air conditioning

Hymermobil StarLine – Living comfort





Hymermobil StarLine – Living comfort











Up to five people can relax comfortably in the lounge seating group of the StarLine. The central luxury table with real wood frame can be turned about 360 degrees and moved both in lateral and longitudinal direction. In this way, it can be positioned ideally regardless of the number of seats that are occupied.





- D1 Lounge seating group in StarLine 680 with rotating luxury table and additional bench seat on right-hand side.
- O2 StarLine 580 with Barodino fabric design and open passage from living space to side kitchen.
- O3 Bright, friendly living atmosphere with lots of daylight as seen here in the StarLine 580.
- O4 View from rear to the generous living area of the StarLine 580 with drop-down bed above the cab.
- 05 Seating comfort in the StarLine 580 with high quality upholstery and wide arm rests on cab seats.

Hymermobil StarLine – Sleeping comfort







- Uninterrupted sleeping area thanks to additional padding that connects the single beds in the rear of the StarLine 580 and StarLine 680.
- 02 Integrated pull-out ladder as sturdy base for connecting pad installed quickly and securely.


Hymermobil StarLine – Sleeping comfort



Hymermobil StarLine – Washing comfort









- O1 Separate shower with recessed shower tray and frosted glass skylight in the open washroom of the StarLine 680 and StarLine 690.
- O2 Comfort washroom in the StarLine 580 with large bench toilet and cabinets in "Trentino" pearwood furniture finish.
- O3 Cool glass wash basin and shower with partition option in the comfort washroom of the StarLine 580.

Hymermobil StarLine – Washing comfort









- 01 Wide side kitchen in the StarLine 580 with head chef lighting and kitchen towel holder above the sink.
- O2 Extra high tap for convenient rinsing and for filling large containers as seen here in the StarLine 680.
- O3 Standard jumbo refrigerator (160 litres) with separate freezer compartment in the kitchen of the StarLine 580.
- O4 Elegant kitchen block in the StarLine 680 with large, deep worktop and semi-circular ceiling cabinet.

Hymermobil StarLine – Kitchen comfort



Hymermobil StarLine – Storage comfort
















- O1 Large stowage compartment in the bench seat of the StarLine 580, easily opened by folding up the seat padding.
- O2 Heated maxi stowage compartment under L bench seat with optimal means of access from inside and out.
- O3 Discreet stowage space in the large kitchen drawers and under the flush-fitted floor hatches.
- O4 Easily accessible, spacious wardrobes with clothes rail under the single beds of the StarLine 580.

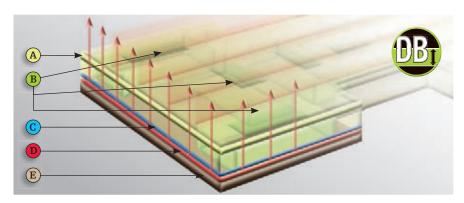
Hymermobil StarLine – Storage comfort



Hymermobil StarLine - Inside temperature

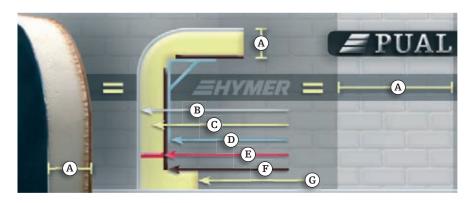
A comfortable temperature-controlled interior

Perfect heat insulation, underfloor heating and "breathable" interior walls that capture moisture and release it again – in the Hymermobil StarLine, a cosy and healthy atmosphere is assured all year round. Frost-protected outer stowage compartments and installations mean the vehicle is completely winterised.



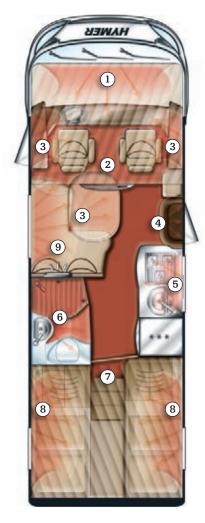
Versatile multi-purpose double floor:
The multi-purpose floor of the Hymermobil
StarLine combines warmth, security,
stability and stowage space in an ideal way.
Integrated in the extra strong, 3 cm thick
flooring (A) are a wide range of heated
storage compartments (B) that can be utilised

conveniently from the inside of the vehicle. The installations and the water supply (C), too, are routed in the frost-proof heated intermediate space, which serves simultaneously as a comfortable hot air underfloor heating system (D). The 3.5 cm thick flooring (E) provides perfect downward insulation.



Unique Hymer-PUAL wall structure:
Just 3.5 centimetres thick but the PUAL wall in
the Hymermobil has the insulating effect of an
80 cm brick wall (A). The fine pored polyurethane
foam (B) is joined completely to the sturdy
aluminium outer skin (C) and the breathable
plywood layer (D) inside the vehicle.

The prevents cold bridges and ensures a very high level of stability – likewise provided by the plastic corner profile surround (E) and the full elastic bond (F) to the vehicle roof. The foam-filled GFK floor (G) rounds off the heat protection.




Comfortable, well-balanced heat distribution: The heated multi-purpose double floor works like a complete underfloor heating system in the interior.

Together with numerous, optimally positioned hot air outlets, it creates a perfectly cosy climate throughout the vehicle.

Hymermobil StarLine - Inside temperature



Instrument panel: Blower on the windscreen



Cab: Hot air diffusers in centre aisle



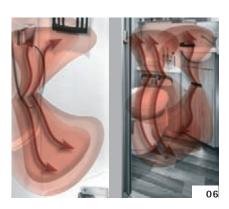
Living space: Hot air outlets at window and under the L-seating group




Entry door: Hot air outlet in stairwell




Kitchen: Hot air outlet at window




Washroom and shower cubicle: Hot air outlet and heated shower tray



Rear area: Hot air outlet at steps



Sleeping area: Hot air curtain all around rear beds

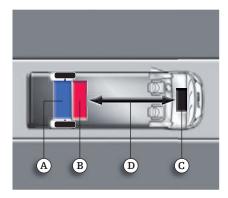


Exterior stowage compartments: Hot air in maxi stowage compartment and garage.

Hymermobil StarLine - Road safety

Under way with a good star

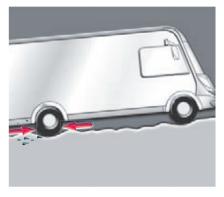
With the Hymermobil StarLine, you are safer on the road than ever before. Bringing together the high road safety standards from Hymer and Mercedes-Benz: with best visibility and the most modern electronic safety systems that support you vitally in critical situations.



Optimal weight distribution:
The vehicle's centre points of gravity are
positioned to promote safe road handling.
The fresh water tank (A) and grey water tank (B)
are located over the rear axle, the engine (C)
is located over the front axle.
The weight is thereby evenly distributed (D).



Driver and front passenger airbag:
Both seats in the cab are equipped as standard
with Mercedes-Benz airbags.
In the event of an accident they are triggered
in a fraction of a second and prevent severe
head injuries. If an airbag is triggered,
the seat belt is tensioned at the same time.




Anti-skid regulation (ASR):
If traction is lost at a wheel (wheel slip),
this is detected by the electronics and the
wheel is braked automatically. This makes
it much easier to drive off and accelerate
on slippery surfaces and the vehicle is
prevented from sliding sideways at the rear.

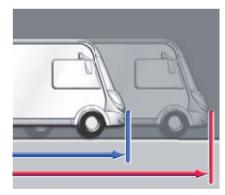


Electronic stability program (ESP): In critical situations, skidding or breaking out of the vehicle is prevented by engine speed adjustment and by targeted braking of individual wheels. When doing this, "Adaptive ESP" takes

account of the respective load status.

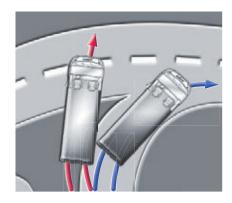


Electronic brake force distribution (EBV): This system apportions the brake force optimally to both axles depending on the situation. In this way, the greatest possible braking force is achieved and, at the same time, the vehicle is prevented from breaking out through "overbraking" at the rear axle.

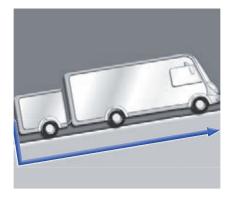


Brake assist system (BAS): Every metre counts in an emergency braking situation. The electronics detect emergency situations such as these by the speed at which the brake pedal is pressed, whereupon brake pressure is increased. Thanks to the ABS, the wheels are kept from blocking.

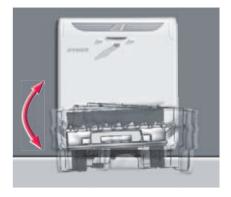
Hymermobil StarLine - Road safety



Anti-lock braking system (ABS):
Now somewhat of a classic among electronic control systems, this system prevents the wheels from blocking during emergency braking and, in this way, keeps the vehicle steerable.
Familiar, light pulsation at the brake pedal can be detected during ABS intervention.



Hillholder (AAS):
On gradients, the brake pressure remains intact for a short while after the brake pedal has been released. In this way, any undesired rolling back of the vehicle is prevented and the vehicle can be driven off with particular ease. The hillholder or drive-off assistant is active on gradients from about 4%.



ESP trailer stabilisation:
This system brakes the towing vehicle
in a targeted manner if the trailer begins
to weave too heavily.
To prevent the trailer from swaying,
the brake interventions become continually
stronger until the motion is stabilised.



Good view behind:
The large, heated exterior mirrors are colour coded and optimally positioned.
They can also be adjusted comfortably by electrical means from the driver's seat.
Thanks to the wide angle mirrors on both sides there is no blind spot next to the vehicle.



Perfect all-round vision:
The high panoramic front window and the large side windows in the cab really open up the view in all directions. Moreover, the area right in front of the vehicle is also clear to see from the driver's seat thanks to the lowered instrument panel. This unhindered all-round view

creates not just a unique impression of "open plan" driving. At the same time, is also provides maximum overview and safety. The electric adjustable exterior mirrors and the optional reversing camera serve as a perfect supplement to this



Daytime running lights as standard: See and be seen is important in equal amounts when travelling by road. The daytime running lights are therefore a standard feature of the Hymer headlights. For unimpeded travel in countries where day driving lights are already compulsory.



Best vision in any weather:
The 3-arm windscreen wiper system on the panoramic front window ensures that the road can be seen even during heavy downfall. Thanks to the large, wide wiping range, edges of the road and crossroads can also be seen well. Every Hymermobil built in almost two decades to date


can be identified by the three parallel wiper arm design, which has been continually optimised during this time. Independent tests confirm its outstanding effect and the good field of view from Hymer.

Here, exclusive is inclusive

The demands of the Hymermobil StarLine are to meet the standard expectations of technology and comfort and surpass them. Many exclusive equipment features are therefore already part of the standard equipment. The 2013 model generation now offers more highlights than ever before.



Top performance: With 120 kW / 163 HP, the 4-cylinder diesel engine from Mercedes-Benz offers a powerful driving experience with high elasticity. A two-stage turbocharger ensures smooth acceleration with no turbo lag. The engine meets emissions standards Euro 5 and EEV.



Excellent road handling:
Even under full load, the Mercedes-Benz
rear-wheel drive guarantees very good
climbing power and optimal traction
as the weight of the body is balanced over
the drive axle. At the same time, handling
is improved thanks to a tighter turning circle.



Driving comfort with cruise control: Comfortable and safe at a steady, controlled speed – the onboard cruise control system makes this possible. If the set speed is exceeded, the integrated Speedtronic alerts the driver.



Air conditioning in cab: The electronically controlled automatic temperature system assures a comfortable environment when the vehicle is in motion.



Calm driving and living comfort:
The high quality fabric trim on the ceiling (A) and on the underside of the pull-down bed (B) enable pleasant acoustics. Even the flock-finished instrument panel and the noise insulated driver door contribute towards a genuine feel-good atmosphere in the cab.



Practical aids:
The driver doors are equipped with electric window regulators and an automatic electric step.
The large, anti-slip surface makes boarding and alighting the vehicle particularly safe and convenient.



Access without barriers:

The engine compartment beneath the windscreen is easy to open and provides a large access area. This makes it convenient to check and replenish the oil, coolant and windscreen washer fluid. The lamps of the headlights are also easy to access and can be replaced extremely easily.



More light on the road:

Two bright LED reading lamps supply the cab if required with good lighting during a journey. The spotlights integrated in the furniture are attached to the underside of the pull-down bed and can be switched on from the driver and front passenger seat with ease.



Best guard against dazzling light: For a safe journey even when the sun is low in the sky, both seats in the cab are equipped with flexible sun visors. The visors attached to the pull-down bed can be adjusted for any sunlight intensity via two pivot points.



Perfect thermal protection:

The full foam, completely bonded PUAL wall structure provides a cosy living environment without cold bridges. With a thickness of just 3.5 cm, the Hymer PUAL technology, not found anywhere else in the world, achieves the same insulation performance as an 80 cm thick brick wall.



Highest level of leak-tightness:

The vehicle roof is made from sturdy aluminium and has no longitudinal seams through which water could ingress from above. As additional protection against weather and hailstones, a GFK coating serves to prevent mechanical damage to the surface of the roof.



Permanent protection from underneath: With its indestructible GFK underbody, the vehicles are practically immune from weather-related damage. Even stonechips, grit and dirt are kept at bay by the underbody – a secure foundation for the

entire service life of the motorhome.



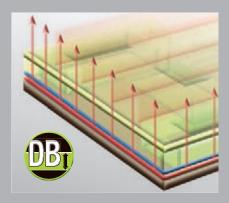
Thermal protection in cab:

As in the living space, the best insulation properties are assured right at the front of the vehicle. The double skin GFK front-end, filled in between with a PU foam thermal insulation layer, ensures that cold is kept at bay in the front area of the motorhome.



View without cold bridges:

The high quality Seitz S7 window frames are equipped with double acrylic glazing – for optimal thermal insulation. The powder-coated aluminium frame is particularly lightweight and sturdy and also features an insulation layer to protect against cold bridges.



Comfort with double floor:

Underfloor heating effect, frost-protected installation level and additional, heated storage compartment – all of this is offered by the time-tested, 12.5 cm thick multi-purpose double floor with heated air nozzles between upper floor surface (3 cm) and underfloor (3.5 cm).



More independence when travelling: The large water tanks increase the range to the next filling station and thereby facilitate more freedom and spontaneity. The fresh water tank in the double floor has a capacity of 170 litres, the grey water tank holds 140 litres.



Guard against dirt:
All wheels of the front and rear axle
are equipped with large mudguards.
They prevent dirt or snow coming into contact
with components close to the ground, such
as the grey water drainage pipe or exhaust
system, and adhering to these areas.



Helpful exterior light:

The powerful LED awning light with
All of the vehicle doors a
rainwater deflector is already part
of the standard equipment.

It illuminates a wide area outside
the entry door, thereby making it safe
to alight the vehicle in the dark.

No chance of moisture:
Stowage compartment fl.
protected against rain ar
additional spray water se
is no chance of water inc



No chance of moisture:

All of the vehicle doors and also all of the exterior stowage compartment flaps and doors are protected against rain and spray water by additional spray water seals. This means that there is no chance of water ingress between the door and frame and nothing will freeze shut in the cold.

Twice the safety:

The convenient entry door in the living space features a large window aperture with integrated blackout blind and a double lock. With its electric step, it makes climbing aboard and alighting the vehicle safe.



Attractive living space:
The spacious lounge seating group around the luxury table with flexible adjustment is not just inviting and comfortable at first glance.
High quality seat padding and upholstery fabric turn it into a hangout area and meeting point with an all-round inviting feeling.



Always in the right position:
The luxury table with real wood frame can be adjusted in longitudinal and lateral directions and also rotated about its own axis by 360 degrees. In this way, it can be reached from any point and in any situation optimally – and is never in the way.



Comfortable all-rounder: The swivel and height adjustable lounge seats in the cab are covered completely in the same fabric as the living space. With a high level of seating comfort and large, adjustable arm rests, they can be as inviting for a relaxed drive as a pleasant evening in front of the television.



Holiday for the back:

Taking a seat in the cab is a healthy experience. The ergonomically shaped seats have outstanding spring suspension and can be moved up and down thanks to their special electric lift function, making them particularly gentle on the back.



Undisturbed privacy:

To blackout the front of the vehicle, the Hymermobil has concertina blinds all around the cab area. The high quality curtain material and the colour coded curtain rail create a warm living room atmosphere – and keep nosy glances at bay.



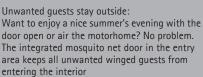
A place for shoes:

Right next to the entry door there is a practical stowage flap. It can be accessed conveniently from the entry area and is ideal for comfortably changing in and out of shoes when climbing aboard and alighting the vehicle.



Brightness at day and night:

The large crank skylight in the living space lets in lots of daylight directly and creates a pleasant, natural ambience in the interior of the vehicle. At night, the integrated LED spotlights provide a good spread of light.





Night guidance:

The night lighting in the skirting boards aids orientation in the motorhome without waking up fellow travellers with bright light – for example when visiting the toilet at night. The discreet LED spotlights can be switched on and off conveniently from all bed spaces.



High lighting output, low power consumption: An illuminated surround canopy provides excellent, well balanced lighting both in the living area and the rear sleeping area. Thanks to energy-saving LED technology, the power consumption is low despite

a high lighting output.

Unimpaired headroom:

All of the floor layouts have level flooring throughout the living space without platforms or steps. In this way, full and comfortable standing height is available in the whole living area, including the washroom and kitchen.



Great basis for kitchen work:
The attractive and sturdy worktop
with its classy mineral compound
coating stays looking good even under the
toughest of conditions. This is assured
by simple wipe-clean edges and the high
quality, solid mineral compound front edge.



Kitchen comfort like at home: Large drawers in the lower kitchen cabinet, which can be partitioned freely, offer maximum stowage space for cutlery and cooking utensils, provisions and lots more. They can be pulled out quite far and allow convenient and easy access to all of the equipment stored there.



Safe, convenient handling:
All of the kitchen drawers have roller bearings and glide particularly well.
They feature a high quality Servo-Soft closing feature and one-handed push-locks that prevent the drawers from opening and rattling when the vehicle is in motion.



Cooking is fun this way:
Several large pots find space on the
3-flame cooker with electric ignition.
The split folding glass cover serves
as an additional work surface if required.
The sturdy, fold-up grate and the
removable knobs make cleaning child's play.



Washing up with plenty of elbow room: The extra deep sink not only offers more space for washing salad and vegetables. Thanks to the high tap, large pots and utensils can also be washed without trouble. Tall receptacles can likewise be filled comfortably.



Brightly lit work surface:
The head-chef lighting above the worktop provides optimal lighting conditions in the kitchen. With its three recessed LED spotlights in the roof stowage compartment, it lights up the whole surface perfectly – with clear visibility of the cooking pots.



Washing and cutting included: The cleverly designed kitchen has no dead space: With a turn of the hand, the fitted sink cover converts the sink into a practical chopping board for freshly washed vegetables.



Integrated refuse bin:
A perfect solution for kitchen waste is also onboard. A refuse bin directly under the sink offers space for all of the waste products from cooking. With its pivoting handle, it can be removed and emptied easily.



Kitchen wipes always at hand:
In the floor layout with side kitchen,
the high refrigerator is connected
to the work surface. Installed here above
the sink is a practical wall shelving
unit with kitchen roll holder.
This leaves more free space on the worktop.



Lots of space for fresh food: The large jumbo refrigerator is part of the standard equipment. With a capacity of 160 litres and a separate freezer compartment, it keeps even very large quantities of groceries fresh with ease.




Pleasant seating height in bed: In approximately three metre high vehicles there is plenty of room above the rear beds to sit up comfortably. Climbing in and out of bed is thereby made particularly easy – there is no need to duck your head here.



Water-tight design: All of the connecting joints in the kitchen area are sealed effectively with sealing tape and end strips. This means that the whole surface can be wiped down wet with no worries – and a few little splashes when cooking and washing up are really nothing to worry about.



A place for everything:
The large, easy to reach roof stowage cupboards above the kitchen are ideally suited for the storage of crockery and other tableware.
Even if the motorhome is fully loaded, there is plenty of space here to cater for all of the passengers and guests.




Greater sleeping comfort in the front:
The pull-down bed above the cab also offers
maximum freedom of movement and head clearance (A). Its comfortable sleeping area can
be used fully without restriction over the whole
width of 1.50 metres (B) – even in the front
area of the vehicle. In addition to these generous

dimensions, the solid mounting of the pull-down bed also contributes towards its high standard of comfort. In lowered state, the bed rests positively and securely at the head and foot end (C). This makes it easy to climb into bed and is the assurance of an undisturbed and peaceful sleep.



Huge slumber island:
The large single beds in the rear can be joined together at the turn of a hand to create a complete sleeping space.
Simply bring the pull-out ladder between the beds into position, place the additional padding on top and hey presto!



The highest level of sleeping comfort and a healthy sleep:
All of the beds are equipped with high quality multi-zone cold foam mattresses that support each area of the body accordingly. Breathable mattress toppers in the rear assure good ventilation.



Lights on for a night-time read: At the head of every bed there is an adjustable reading lamp with LED light. The pull-down bed at the front is fitted with spotlights at both ends so that the sleeping direction can be changed if needed, e.g. if the vehicle is slightly slanted.



More headroom in sleeping area: Mosquito nets and blackout blinds are fully integrated in the frame of the large clear glass skylights (40 x 40 cm) above the rear beds. In this way, the skylights barely encroach on the interior and permit the full standing height.



Cosy bedroom atmosphere:
All of the walls in the sleeping area are equipped with a high quality microfibre coating. This soft surface creates a friendly and warm atmosphere and pleasant ambient sound. It can be cleaned easily if needed.



Into bed safely and comfortably:
Fixed steps with an extra large surface lead to the beds in the rear.
They make it safe and comfortable to climb in and out of bed even in a sleepy state – such as a late night visit to the toilet.



Everything within reach:
There are plenty of stowage compartments and shelves directly on the bed so that glasses, books and drinks are always within reach, even at night. They remain within easy reach even if the single beds in the rear are connected together to form a slumber island.



Lots of stowage space above the beds:
On the backwall and at the foot end of the beds there are large, deep roof storage cupboards, which offer an additional means of storage, e.g. for clothing. This utilises the "air space" above the beds optimally without limiting freedom of movement.



Well stowed away in washroom:
Spacious washroom cabinets with lots of
stowage space make it easy to store all of the
utensils required, while keeping them in reach.
Small and sensitive items are protected reliably
by standard securing straps in the shelves
and stay this way when the vehicle is in motion.



Space to stand upright in washroom and shower cubicle: With a standing height (A) of 1.98 metres, the double floor mobile home offers the highest level of washing and showering convenience. This is made possible by the multi-purpose double floor of the vehicles, which houses the sunken shower tray and all of the necessary drainage lines.



Optimal drainage guaranteed: All of the shower trays are equipped with two opposing drain holes. In this way, the shower water can also flow away quickly and without restriction if the vehicle is parked on uneven ground or on a gradient.



Flexible space concept:
All Hymer open washrooms can be used in a variety of ways. As a large and open washing and dressing room with high quality wooden sliding door to the living space. Or individually as a lockable shower cubicle and lockable washroom cum toilet cubicle with rolling doors.



Hand wash without wet feet:
The spacious and comfortable washroom
has a separate shower cubicle with fixed
walls and its own standing space in front
of the washbasin.
The wide, high quality bench toilet is
particularly comfortable and easy to clean.



Leak-tight installation:
The shower tray and shower walls are connected to each other through a shell design so that water cannot escape through the joints. Thanks to this leak-tight construction, the use of silicon for sealing purposes was reduced to a minimum.



Shower in style: Whether in the comfort ablutions or the open washrooms, all of the shower trays are equipped with an aesthetically shaped wooden slatted frame in real beech. The non-slip surface made from real wood is warm to touch. Moreover, as well as enhancing showering comfort, it is also pleasing to the eye.



Warm feet all the time:
Thanks to its position in the heated
multi-purpose double floor, the sunken shower
tray is always at a pleasant temperature.
Directly under the tray is an additional hot air
feed that ensures feet stay comfortably warm
throughout the shower cubicle.



Almost like real porcelain:
The high quality washbasins made from classy "cool glass" are attractive, extremely sturdy and durable. As far as looks and feel are concerned, it is very similar to porcelain. Unlike conventional washbasins, scratches and damage can simply be polished out.



For drying, airing and storage: The sturdy, fold-out clothes rail in the shower is ideal for drying wet clothing without taking up too much space. If required, it can also be used as additional storage space for holiday attire – or simply for airing clothes.



Toilet emptying made easy:
With its easy to read electronic fill level
indicator, the Thetford toilet shows
exactly when the black water tank needs
to be emptied. The swivel drain point
of the tank makes emptying easy and secure,
even in tight spaces.



Well aired, well protected:
Large frosted glass skylights (40 x 40 cm)
in the washroom and shower cubicle uphold
privacy and allow water vapour and steam
to escape quickly. Mosquito nets and blackout
blinds are integrated in the flat frame,
meaning standing height is not impaired.



High heating power included:
With 6.000 watts of power, the Truma Combi 6 heater, installed as standard, has no trouble bringing the temperature inside the vehicle up to a cosy level even when it is freezing outside. Thanks to its central location under the seating group, the heat is distributed optimally throughout the vehicle.



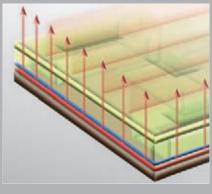
Hot air curtain against windscreen: Even the fan above the instrument panel is part of the living space heating programme. The hot air rises against the windscreen here like a curtain and keeps backs warm when the driver and co-driver seats are turned around.



Perfectly cosy throughout: The numerous hot air vents inside the vehicle and in the exterior stowage compartments are positioned precisely so that an optimal heat distribution is achieved. Every model series is repeatedly tested and perfected in the cold chamber for this purpose.



Heated exterior stowage compartments: Both the huge garage in the rear and also the stowage compartment beneath the lounge bench seat are supplied with hot air from the heating system. In this way, cold-sensitive objects and items of luggage can be stored there without worry.



Frost-proof installation:
All of the motorhome's water lines are routed in heated areas, which means that they are protected safely against frost damage.
The fresh water and grey water tanks are housed in insulated trays in the multi-purpose floor and are surrounded there by hot air.



Secure power supply:
The powerful AGM leisure battery with 95 Ah is positioned close to the heating in the multipurpose double floor and can be supplemented, if required, by up to three units. This means that sufficient power can be supplied safely even at constant low temperatures.



Additional heat in cab:
In addition to standard heating from the front, the driver and co-driver seats are also supplied with comfortable heat from the rear. The centre aisle of the cab is equipped on both sides with hot air vents that heat the leg and foot area.



Backwall circulation against condensation: All of the roof storage cupboards have a void at the back through which warm air can circulate unhindered. In this way, high temperature changes in the interior and undesired condensation can be avoided.



Energy-saving LED lights:
The interior lighting throughout the vehicle features LED technology as standard.
This saves 3/4 of the energy and increases the service life of the battery by numerous hours.
Since LEDs do not become hot, fire and accident safety is also enhanced.



Prepared for radio and TV: Loudspeakers in the sleeping area and living space, wiring and a socket and also a radio aerial are factory fitted items in every vehicle. All that is needed is for a radio and/ or television to be plugged in.



Spectacular sound out of sight:
The flat loudspeakers installed in the rear are integrated covertly in the side panels.
They deliver a pleasant and spectacular sound in the sleeping area – without taking up any space and without affecting the appearance of the bedroom.



Easily accessible drain valves: The whole supply installation system is designed so that all units are protected in the best way but still have easy access.



Electric grey water drainage tap: Drainage of the grey water tank can be controlled conveniently at the press of a button. The tank features an electric valve that can be opened and closed simply via the switch located on the side in the rear garage.



Direct access to the tank: Checking and cleaning the grey water tank is also especially easy and convenient. The cover of the tank is located directly beneath the floor flap and can be accessed with ease from the interior.



Clear route to fresh water: Likewise in the interior of the vehicle under an additional floor flap is the access point to the fresh water tank. The rotary knob to open and close the overflow has a central location and the large flap is ergonomically formed.



Practical trip switch:
Unlike the central power supply unit,
the trip switch is not located in the double
floor but in the wardrobe where it can
be reached comfortably. In this way, power
can be restored quickly should the switch
be tripped.



Vehicle services at a glance: The fresh water and grey water levels, the battery voltage, the load at the 230 V sockets and additional data readings can be taken from the well laid out control panel above the entry door. This means that the current service levels are always in check.



Plenty of sockets for appliances: With four 230 volt and two 12 volt sockets, there are numerous means of connection. In the seating group, washroom and kitchen, 230 volt appliances can be connected, while 12 volt devices can be connected at the TV point and in the instrument panel.



Parking for bulky and heavy items: In the huge rear garage there is plenty of space for bikes placed side-by-side. Even scooters or heavy, bulky items of luggage can be stowed here optimally – up to a maximum permissible load of 350 kilograms.



Double-sided garage access: The garage features full height doors on both sides of the vehicle as standard. In this way, the garage can be loaded from both sides and luggage remains accessible from the outside at all times.



Access from the inside and out:
The heated maxi stowage compartment under the L-seating group is accessible both from the interior as well as via the large exterior flap. From the outside, it can be loaded on two levels at the same time and from here it is also possible to reach into the living space.



Greatest loading comfort through wide opening: The exterior flap to the maxi stowage compartment and also the garage openings are equipped with high quality gas struts that hold the doors/flaps open reliably during loading and unloading.



Safe and secure from outside:
All of the exterior stowage compartments
feature sturdy, ergonomic rotary knobs that
ensure optimal closing security.
The first 180 degree turn closes the door and
an additional 180 degree turn presses the
door into the frame with a tight and flush fit.



Cellar space:
A sizeable amount of the multi-purpose double floor can be used as a practical heated stowage compartment. The diverse cellar compartments can be accessed easily from the interior via flush-fit floor flaps, which blend in unobtrusively with the living space floor.



Fold up and pack away:
Beneath the central lounge bench seat there is an additional large stowage space, which can be opened by folding up the seat padding. The integrated fabric hinges make opening and closing especially easy and convenient.



Maximum storage space under the roof: Throughout the vehicle, a large number of extra deep roof storage cupboards provide plenty of space for holiday clothing, utensils and luggage. Thanks to their sturdy self-supporting design, they are also well suited for heavier items.



Cubby-hole opportunities:
Under the roof storage cupboards, spacious cubby-holes serve as an additional means of stowage – both in a decorative as well as a practical sense.

A neatly integrated rail prevents items from falling out when the vehicle is in motion.



Within easy reach at night:
Numerous stowage compartments and cubbyholes can also be found on the rear beds. Spectacles, books and drinks can be stowed here within easy reach, right next to the pillow end. This means that there is no need to fumble around and everything is always easy to find when getting up in the night.



Stowage space for co-driver:
For maps, books and everything that is needed for the journey, a spacious sideboard in the co-driver's door offers adequate means of storage.
It has a high quality wood finish and can be used as a practical shelf when closed.



Scope for head cooks: Thanks to its generous pull-out drawers, the large kitchen cupboard under the worktop can be used to its full extent for food supplies and kitchen accessories. The spacious drawers can be divided flexibly so that items of any size can be stowed optimally.



Lots of space for holiday clothing: In the spacious wardrobes of the motorhome, lots of clothing can be hung up or folded away. In addition to the wardrobe under the rear beds, most of the floor layouts feature a flexible high cabinet.



Flexibility off the rail:
The high cabinets of the Hymer motorhomes can be adapted to individual requirements thanks to the adjustable shelves (B).
One of the shelves features an additional clothing rail (A), which means that garments can be hung up on two levels.

For individual highlights

From comfortable to luxurious, the Hymermobil StarLine offers a variety of additional equipment features that you can choose to personalise your vehicle. These pages show just a small selection – you can find out more from your Hymer trading partner.



Enhanced driving dynamics: With 140 kW / 190 HP, the 6-cylinder diesel engine from Mercedes-Benz develops even more power – ideal for easy acceleration and climbing mountains. As with the 4-cylinder unit, it complies with exhaust emissions standards Euro 5 and EEV.



Even smoother shifting comfort: With the new, consumption-optimised 7-speed torque converter automatic from Mercedes-Benz, gear changes are barely noticeable. The difference compared with the standard version is noticeably comfortable, particularly on gradients.



Space for five passengers:
The additional bench seat next to the entry door on the B-StarLine 680 and 690 floor layouts is available on request as a special version, which can be converted in just a few moves into a fifth seat with integrated three-point safety belt.



Fresh air guaranteed:
The powerful "Fantastic Vent" electric roof fan above the kitchen ensures that steam and kitchen odours are kept at bay. This means that the air inside the vehicle stays nice and fresh – even if the outside temperature is not particularly inviting.



More miles to the gallon: With the extra large 100 litre fuel tank, which can be selected as an alternative to the standard tank, the next visit to the filling station is literally miles away. This represents a great saving in time, a greater range and greater independence.



Safe 230 volt operation: The Waeco sinus inverter supplies 1.500 watts of continuous energy to the 230 volt onboard electrical system. Thanks to a mains priority switch when the vehicle is hooked up to an external source and "sleep mode" when electrical consumers are switched off, energy is saved and the vehicle battery is laced under less load.



Additional energy reserves:

The second AGM leisure battery (95 Ah) with an 18 ampere auxiliary charger, which is installed as an option in the multi-purpose double floor, facilitates greater independence from external power sources. A third leisure battery can be housed, if required, in the neighbouring floor compartment.



Air suspension in the rear:

A particularly soft, impact-free driving behaviour is guaranteed by the full air suspension on the rear axle. It keeps the vehicle in a level position automatically, independent of the load. The rear can be raised and lowered for driving up ramps or for loading.



Darkness at the press of a button: The electric roller blinds of the windscreen darken the cab area in a pleasant way. As an additional guard against cold and direct sunlight it also contributes towards a cosy atmosphere all year round



Heating with hot water:

As a high quality alternative to hot air heating, the ALDE hot water heating system delivers particularly comfortable warmth with its diverse convectors – at the instrument panel as well. If desired, the system can be ordered with an energy-saving heat exchanger.



Electric drop-down bed:

The 1.50 metre wide drop-down bed above the cab can be raised and lowered electrically with no effort whatsoever. The switch for the jolt-free electric drive is integrated on the front of the bed and can be reached from the living space with ease.





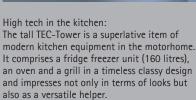
Sit in comfort in the shower:

As an equipment option for all Hymer open washroom showers, the integrated folding wooden seat offers the chance to sit down and rest and also provides an opportunity to store utensils. It has the same design as the slatted wooden frame and is simply folded up when not in use.



Serene in ceramic:

All of the open washrooms can be equipped as an option with high quality ceramic toilets – just like the bathroom at home. The convenient transportable grey water roll tank is easily accessible and therefore particularly easy to remove and empty.





Greater protection against burglary: Both the driver door and the door to living space can be supplied on request with reinforced locks, designed to offer added security. With this supplement, the vehicle and its contents are much better protected against unwanted visitors.



Clear view to the sky:
The optional skylight (40 x 40 cm) above
the drop-down bed means that sleepers can
be gently woken by the sun in the morning.
As with all other skylights, a mosquito net
and blackout blind is also integrated here
with a clever space saving design.



Valuables under lock and key: Installed out of sight under the multi-purpose double floor, the optional mini safe keeps money, jewellery and documents safe from unauthorised access. The small but very sturdy safe is bolted firmly to the floor of the vehicle and fills the space of a floor compartment completely.



Drying-up superfluous:
With the perfectly sized drying rack,
the washed crockery and cutlery items can
simply be left in the sink - and they can
even stay there when the vehicle is in motion.
Furthermore, the draining board underneath
means that the rack can be placed anywhere.



Daylight bright xenon light:
Optimal view in the dark is guaranteed by the very bright, highly efficient bi-xenon headlights with automatic headlight range control and integrated headlight washer system. They light up a particularly wide field of view with an illumination very similar to daylight.



Safe travel in fog:
The optional fog lights are installed way down in the lower third of the front skirt and therefore emit a great amount of light in fog. They are available either in combination with static cornering lights or separately as a special equipment option.



Hard, level standing:
With the convenient corner stays at the rear of the vehicle, the motorhome can be stabilised when parked. This means that the sleeping area, in particular, is not prone to movement on the springs of the suspension. The corner stays can also compensate for slight unevenness of the ground.



Well in sight when manoeuvring: The reversing camera captures the area behind the motorhome and transmits the image in full width to the 7 inch colour monitor in the cab. Its integrated heater guarantees clear view in winter in the event of ice and snow.



Insulated glazing in the cab:
The double glazed windows in the driver door and on the co-driver side provide additional thermal protection if required.
They also prevent water running off the windows into the interior in the event of high condensation and they reduce driving noise.



Pin-point support: The Hymer comfort sleeping system with high quality disc-type bed frames go hand-in-hand with the multi-zone cold foam mattresses for optimal comfort. Each area of the body is supported with

just the right amount of counter-pressure with pin-point accuracy – for a cosy, peaceful sleep.



Ambient lighting to taste:
The versatile ambient lighting makes it possible to create the desired lighting effect in the vehicle at the press of a button.
Here, the LED lamps in the surround feature are included in the same way as the lighting in the kitchen.



Perfect audio experience: Music lovers have a real treat in store with the Hilse Soundbox. As a digital sound processor (DSP) with integrated output stage (4 x 30 W), it prepares the audio signals for the loudspeakers installed in the cab, living space and rear optimally.



Radio remote central locking:
If required, the doors of the vehicle can be locked and unlocked conveniently via the radio remote control on the key. When using the central locking, the motorhome also offers a coming home function with delayed headlight deactivation.


Hymermobil StarLine - Interior design

According to your taste

In the stylish ambience of the Hymermobil StarLine, all of the design elements are matched harmoniously to each other: from the finish of the furniture, the fitted cupboards and handles to the large selection of attractive fabric and carpet designs. Put your own finishing touches to the interior!



"Salerno" fabric design (material: textile)



"Montasio" fabric design (material: textile)



"Charbonnel" fabric design (material: textile)



"Castello" fabric design (material: textile)



"Barodino" fabric design (material: textile)



"Viola" fabric design (material: textile)

0

Hymermobil StarLine – Interior design



"Paradiso" fabric design (material: Ecotech/textile)



"Bolton" fabric design (material: leather/textile)



"Laviana" fabric design (material: leather/textile)

0

0



"Kiesel leather" fabric design (material: leather)



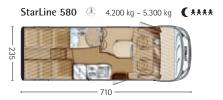
"Havanna" carpet (section: cab and living space)



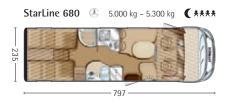
"Avalon" carpet (section: cab and living space)

0

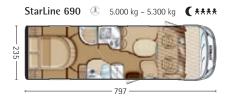
The emphasis on comfort: StarLine 580 with single beds and side kitchen.



The emphasis on space: StarLine 680 with open washroom and additional bench seat.



The emphasis on regal: StarLine 690 with large, classy queen bed.



Hymermobil StarLine

Better by "star"

"The proverbial B-Class comfort from Hymer combined with the outstanding road handling properties of a Mercedes-Benz – for me, the non plus ultra of motorhome desire." Christian Baumgartner, Hymer Centre in Oberschwaben

Sweden

Hymer – Land of discovery



Discover Sweden's diversity. Unforgettable experience with nature. Enjoy the most glorious routes with Hymer. Information all about "camping land" Sweden.



Find out more at: www.hymer.com/entdeckerlandschweden

Note:

This brochure describes the series status at the time of publication. Some of the photos contain optional extras. Despite careful checking of the contents, printing errors are not excluded. During the course of the model year, we reserve the right to make changes to equipment or product improvements. Before entering into a sales contract, please find out from our authorised Hymer dealership about the current product and model status.

In some cases, the vehicles are illustrated with optional extras that are contained in the valid price list and for which additional payment is required. The decorations illustrated are not part of the Hymer scope of supply. The specifications concerning the scope of supply, appearance, performance, dimensions and weights of the vehicles — dimensions within the scope of factory tolerances (max +/– 5%) are possible and permitted — correspond to the state of knowledge valid at the time of printing. They comply with European homologation regulations; these regulations may change up to the time of vehicle purchase or up to the time of delivery. Your Hymer dealer will be delighted to inform you of any changes and about the standard scope of supply.

Copyright by HYMER AG.

The water supply system meets the currentstate of the art as at 07/2011 (EC Directive 2002/72/EC).



HYMER AKTIENGESELLSCHAFT Postfach 1140 88330 Bad Waldsee www.hymer.com

www.facebook.com/hymerAG

